SHIRE OF MENZIES AGENDA





29 June 2017

ORDINARY COUNCIL MEETING

Agenda for the Ordinary Council Meeting to be held on Thursday 29 June 2017 commencing at 1.00pm in the Council Chambers.

SHIRE OF MENZIES NOTICE OF ORDINARY MEETING OF COUNCIL

Dear Council Member.

The next Ordinary Meeting of the Shire of Menzies will be held on 29 June 2017 in the Shire of Menzies council chambers commencing at 1.00pm.

Rhonda Evans Chief Executive Officer

22 June 2017

DISCLAIMER

No responsibility whatsoever is implied or accepted by the shire of Menzies for any act or omission or statement or intimation occurring during this meeting.

It is strongly advised that persons do not act on what is heard at this meeting and should only rely on written confirmation of Council's decision, which will be provided within fourteen (14) days of this meeting.

FINANCIAL INTEREST

A financial interest occurs where a Councillor, or person with whom the Councillor is closely associated, has direct or indirect financial interest in the matter. That is, the person stands to make a financial gain or loss from the decision, either now or at some time in the future.

An indirect financial interest includes a reference to a financial relationship between that person and another person who requires a Local Government decision in relation to the matter.

Councillors should declare an interest:

- a) In a written notice given to the Chief Executive Officer (CEO) before the meeting: or
- b) At the meeting immediately before the matter is discussed.

A member who has declared an interest must not:

Preside at the part of the meeting relating to the matter: or

Participate in, or be present during the discussion of decision making procedure relating to the matter unless the member is allowed to do so under Section 5.68 or 5.69 of the Local Government Act 1995.

TABLE OF CONTENTS

1 DECLARATION OF OPENING
2 ANNOUNCEMENT OF VISITORS1
3 RECORD OF ATTENDANCE1
4 RESPONSE TO PREVIOUS PUBLIC QUESTIONS TAKEN ON NOTICE
5 PUBLIC QUESTION TIME1
6 APPLICATIONS FOR LEAVE OF ABSENCE1
7 DECLARATIONS OF INTEREST1
8 NOTICE OF ITEMS TO BE DISCUSSED BEHIND CLOSED DOORS1
9 CONFIRMATION / RECEIVAL OF MINUTES
9.1 Confirmation of Minutes of the Ordinary Council Meeting held
on 25 May 20171
10 PETITIONS / DEPUTATIONS / PRESENTATIONS
11 ANNOUNCEMENTS BY PRESIDING MEMBER WITHOUT DISCUSSION 11.1 Presidents Report
12. REPORTS OF OFFICERS
12.1 HEALTH BUILDING AND TOWN PLANNING
12.1.1 Health and Building Report for the month of May 20173
12.2 FINANCE AND ADMINISTRATION
12.2.1 Statement of Financial Activity for the Month of May 20175
12.2.2 Monthly Listing of Payments for the Month of May 201772
12.2.3 Write Off Penalty Interest79
12.2.4 Differential Rating84
12.4 COMMUNITY DEVELOPMENT
12.4.1 Report Lady Shenton Building for the Month of April 201787
12.5 MANAGEMENT AND POLICY
12.5.1 Actions performed under Delegation for the month of May 201793
12.5.2 Guidelines – Events and School Holiday Program Guidelines95

12.5.3 Application for Prospecting Licence 29/2414	99
12.5.4 Local Government Ordinary Election 2017	107
12.5.5 GVROC - Minutes of CEO's Group meeting held on 26 May 2017	111
13 ELECTED MEMBERS MOTION OF WHICH PREVIOUS NOTICE HAVE BEEN GIVEN	129
14 NEW BUSINESS OF AN URGENT NATURE INTRODUCED BY DECISION OF THEMEETING	
15 ITEMS FOR CONSIDERATION BEHIND CLOSED DOORS	129
16 NEXT MEETING	129
17 CLOSURE OF MEETING	129

- 1 DECLARATION OF OPENING
- 2 ANNOUNCEMENT OF VISITORS
- 3 RECORD OF ATTENDANCE
- 4 RESPONSE TO PREVIOUS PUBLIC QUESTIONS TAKEN ON NOTICE
- 5 PUBLIC QUESTION TIME
- 6 APPLICATIONS FOR LEAVE OF ABSENCE
- 7 DECLARATIONS OF INTEREST
- 8 NOTICE OF ITEMS TO BE DISCUSSED BEHIND CLOSED DOORS
- 9 CONFIRMATION / RECEIVAL OF MINUTES
 - 9.1 Confirmation of Minutes of the Ordinary Council Meeting held on 25 May 2017.

That the minutes of the Ordinary Meeting of Council held on Thursday 25 May 2017 be confirmed as a true and correct record.

- 10 PETITIONS / DEPUTATIONS / PRESENTATIONS
- 11 ANNOUNCEMENTS BY PRESIDING MEMBER WITHOUT DISCUSSION
 - 11.1 PRESIDENTS REPORT

(To be tabled at the Council Meeting)

Agenda for the Ordinary Meeting of the Shire of Menzies to be held in Council Chambers at 1pm on Friday 29 June 2017.

12. REPORTS OF OFFICERS

12.1 HEALTH BUILDING AND TOWN PLANNING

12.1.1 Health and Building Report for the month of May 2017

LOCATION: Shire of Menzies

APPLICANT: N/A

DOCUMENT REF: EDM 384

DISCLOSURE OF INTEREST: The author has no interest to disclose

DATE: 24 May 2017

AUTHOR: David Hadden, Environmental Health Officer

ATTACHMENTS Nil

RECOMMENDATION:

That Council receive the report of the Environmental Health Officer for the month of May 2017 for information.

VOTING REQUIREMENTS: Simple Majority

IN BRIEF:

Health

General enquiries only, including discussions with stakeholders regarding potential areas of concern.

Building/Planning

Attended to ongoing issues, and discussed illegal building commencements with stake holders.

RELEVANT TO STRATEGIC PLAN:

Active Civic Leadership Achieved

• Regularly Monitor and Report on the Shire's Activities, Budgets, Plans and Performance

STATUTORY AUTHORITY:

Building Act 2011 Public Health Act 2016

POLICY IMPLICATIONS: Nil

FINANCIAL IMPLICATIONS: Nil

RISK ASSESSSMENTS:

No Risk Assessments have been adopted in relation to these matters.

BACKGROUND:

The Shire contracts the services of an Environmental Health Officer (EHO) for two days per month. The Officer is available for consultation at all times, and attends the administration office once per month to meet with the Chief Executive Officer.

The following is a brief report of the monthly activities.

COMMENT:

This report is for the information of Council, and relates to matters addressed by the Environmental Health Officer for the month of May 2017.

BACKGROUND:

COMMENT:

Health

Completed an environmental health indicators survey for Shire of Menzies to assist the Health Department with the introduction of the new Public Health Act.

Attended a Worksafe workshop on latest controls regarding the safe handling and disposal of asbestos products.

Dealt with various other enquiries.

Building/Planning

Carried out inspection of Mr Gopels property as it appears he has moved into the old caravan on site. Mr Gopel has ignored the fact that he has previously been prosecuted for occupying a shed on the property and was previously warned that it is illegal to occupy a caravan on the property for more than three nights in a twenty-eight day period under the Caravan Parks and Camping Grounds Regulations. Mr Gopel is now occupying the caravan and as such have initiated further prosecution actions through McLeod Barristers and Solicitors.

Noticed two tents located to the east of the Menzies School and after checking could not locate occupants. Evidence of vehicle movements around the tents but could not locate the campers to advise them that it is illegal to camp anywhere other than at approved sites.

Prepared correspondence to owners of Lot 107 Jowett Street Menzies regarding two dilapidate caravans that have been placed on the property and appear to be being developed into accommodation. Owners have been requested to cease all development activities forthwith and advise Council their intentions regarding this property. Dealt with various enquiries.

12.2 FINANCE AND ADMINISTRATION

12.2.1 Statement of Financial Activity for the Month of May 2017

LOCATION: N/A

APPLICANT: N/A

FILE REF: EDM052

DISCLOSURE OF INTEREST: The Author has no interest to disclose

DATE: 9 June 2017

AUTHOR: Jeanette Taylor, Manager Finance & Administration

ATTACHMENT: 12.2.1.1 Monthly Financial Reports May 2017

OFFICER RECOMMENDATION:

That Council receive the Statement of Financial Activity for the month ending 31 May 2017 included as attachment 12.2.1.1 as presented, and note any material variances.

VOTING REQUIREMENTS: Simple Majority

IN BRIEF:

Statutory Financial Reports submitted to Council for acceptance as a record of financial activity for the period to 31 May 2017.

RELEVANT TO STRATEGIC PLAN:

Active civic leadership achieved

• Regularly review plans with community consultation on significant decisions affecting the shire.

STATUTORY AUTHORITY:

Local Government Act 1995 Section 6.4

Local Government (Financial Management) Regulations 1996, 34

POLICY IMPLICATIONS: Nil

FINANCIAL IMPLICATIONS:

As detailed within the attachments.

RISK ASSESSMENTS:

OP9 Budgets are inaccurately reported with differences in the Budget adopted by Council, and that exercised by Council administration.

OP16 Council's statutory reports provide inaccurate financial information

BACKGROUND:

The Financial Management Regulation 34 required each Local Government to prepare each month a statement of financial activity reporting on the sources and applications of funds, as set out in the annual budget under Regulation 22(1)(d), for that month with the following details:

- The annual budget estimates,
- The operating revenue, operating income and all other operating income and expenses,
- Any significant variations between year to date income and expenditure and the relevant budget provisions to the end of the relevant reporting period,
- Identify any significant areas where activity is not in accordance with budget estimates for the relevant reporting period,
- Include an operating statement, and
- Any other relevant supporting notes.

COMMENT:

This report contains annual budget estimates, actual amounts of expenditure and income to the end of the month. It shows the material differences between the budget and actual amounts where they are not associated to timing differences for the purpose of keeping Council informed of the current financial position.

The variances in the May 2017 Statement of Financial Activity are largely due to timing differences.

Detailed statement of Capital Expenditure by ledger account by program is provided for Council consideration.

Detailed statement of Operating Expenditure by nature or type by program is provided for Council information.

MONTHLY FINANCIAL REPORT

For the Period ended 31 May 2017



TABLE OF CONTENTS

Statement of Comprehensive Income by Nature or Type

Statement of Comprehensive Income by Program

Statement of Financial Activity

Net Current Assets

Cash at Bank

Notes

Revenues and Expenses

- Depreciation
- Interest Earnings
- Acquisition of Assets
- Rates
- Fees and Charges
- Reserves
- -Trust

Supplementary Reports - Note General Ledger is currently being reorganised

- Operating by Nature or TypeL Account
- Capital by GL Account

Shire of Menzies STATEMENT OF COMPREHENSIVE INCOME BY NATURE OR TYPE For the Period ended 31 May 2017

	Note	2016/2017 Budget \$	2016/2017 Actual \$
REVENUE Rates Operating Create	5	2,635,869	2,859,020
Operating Grants, Subsidies and Contributions Fees and Charges	6	2,866,607 125,174	2,862,063 156,908
Interest Earnings Other Revenue	3	202,539 185,072 6,015,261	212,131 72,406 6,162,528
EXPENSES Employee Costs Materials and Contracts Utility Charges Depreciation Insurance Expenses Allocation to Capital Other Expenditure	2	(1,816,821) (3,412,369) (102,450) (2,532,920) (157,844) 0 (187,844) (8,210,248)	(1,372,610) (1,901,735) (35,392) (1,845,440) (126,684) 896,973 (178,274) (4,563,162)
		(2,194,987)	1,599,366
Non-Operating Grants, Subsidies and Contributions Profit on Asset Disposals		1,554,637 0	358,622 791
NET RESULT		(640,350)	1,958,779
Other Comprehensive Income Changes on Revaluation of non-current assets			
TOTAL COMPREHENSIVE INCOME		(640,349)	1,958,779

Shire of Menzies

STATEMENT OF COMPREHENSIVE INCOME BY PROGRAM For the Period ended 31 May 2017

	Note	2016/2017 Budget \$	2016/2017 Actual \$
REVENUE		•	*
Governance		16,959	91
General Purpose Funding		5,440,969	5,854,143
Law, Order, Public Safety		18,090	5,935
Housing		57,000	57,964
Community Amenities		7,220	8,145
Recreation and Culture		10,550	272
Transport		196,921	67
Economic Services		161,501	173,999
Other Property and Services		141,272	62,703
		6,050,482	6,163,319
EXPENSES EXCLUDING			
FINANCE COSTS			(100 010)
Governance		(1,010,064)	(482,610)
General Purpose Funding		(285,352)	(22,289)
Law, Order, Public Safety		(182,881)	(46,909)
Health		(96,249)	(36,191)
Education and Welfare		(11,500)	(17,075)
Housing Community Amenities		(237,903) (240,456)	(156,053) (113,687)
Recreation & Culture		(530,889)	(214,755)
Transport		(3,637,250)	(2,216,124)
Economic Services		(1,478,499)	(763,778)
Other Property and Services		(499,205)	(494,481)
Carlot i Topotty and Colvidos		(8,210,248)	(4,563,953)
		(2,159,766)	1,599,366
NON-OPERATING GRANTS, SUBSIDIES AND CONTRIBUTIONS		, , ,	
Transport		1,414,875	335,895
Economic Services		0	22,727
Other Property and Services		139,762	0
canon respond and connect		1,554,637	358,622
PROFIT/(LOSS) ON DISPOSAL OF ASSETS (Refer Note 4)		, ,	
Community Amenities		0	791
Transport		(35,221)	0
·		(35,221)	791
NET RESULT		(640,349)	1,958,779
Other Comprehensive Income			
Changes on Revaluation of non-current assets			
Total Other Comprehensive Income		0	0
TOTAL COMPREHENSIVE INCOME		(640,349)	1,958,779

Shire of Menzies STATEMENT OF FINANCIAL ACTIVITY For the Period ended 31 May 2017

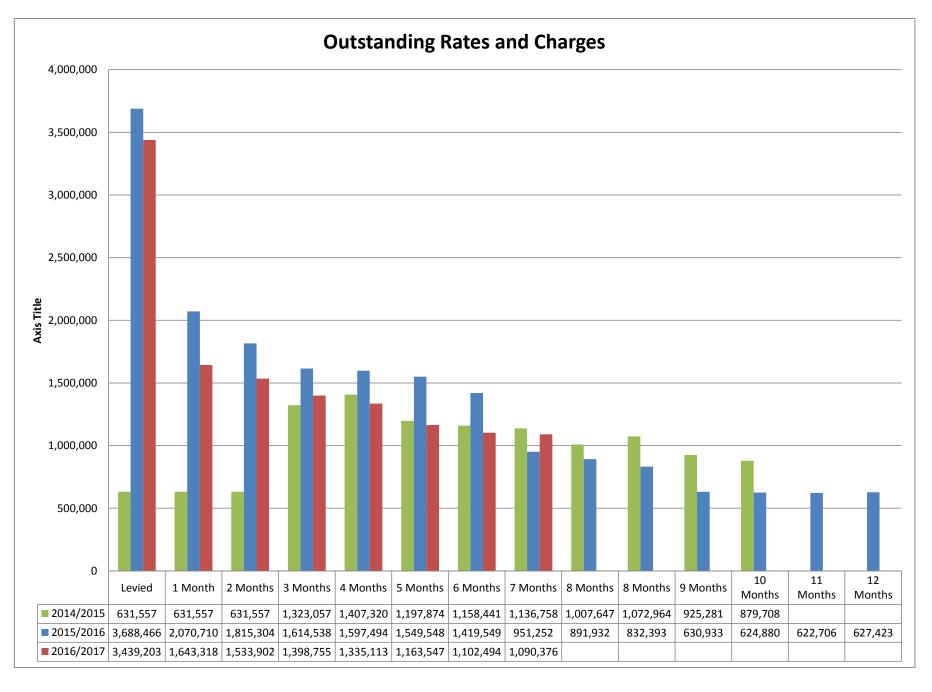
	Note Budget Budget Actual YTD		Actual	Variance		
		\$	\$	\$	%	\$
REVENUES	1,2					
Governance		16,959	15,546	91	99%	15,455
General Purpose Funding		2,805,100	2,571,342	2,995,122	-16%	(423,780)
Law, Order, Public Safety		18,090	16,583	5,935	64%	10,648
Housing		57,000	52,250	57,964	-11%	(5,714)
Community Amenities		7,220	6,618	8,145	-23%	(1,527)
Recreation and Culture		10,550	9,671	272	97%	9,399
Transport		196,921	180,511	335,961	-86%	(155,451)
Economic Services		161,501	148,043	196,727	-33%	(48,684)
Other Property and Services		141,272	129,499	62,703	52%	66,796
	-	3,414,613	3,130,062	3,662,921		
EXPENSES	1,2					
Governance		(1,010,064)	(925,892)	(482,610)	48%	(443,282)
General Purpose Funding		(285,352)	(261,573)	(22,289)	91%	(239,284)
Law, Order, Public Safety		(182,881)	(167,641)	(46,909)	72%	(120,732)
Health		(96,249)	(88,228)	(36,191)	59%	(52,037)
Education and Welfare		(11,500)	(10,542)	(17,075)	-62%	6,534
Housing		(237,903)	(218,078)	(156,053)	28%	(62,025)
Community Amenities		(240,456)	(220,418)	(112,896)	49%	(107,522)
Recreation & Culture		(530,889)	(486,648)	(214,755)	56%	(271,894)
Transport		(3,637,250)	(3,334,146)	(2,216,124)	34%	(1,118,022)
Economic Services		(1,478,499)	(1,355,291)	(763,778)	44%	(591,513)
Other Property and Services		(499,205)	(457,605)	(494,481)	-8%	36,877
, ,	-	(8,210,248)	(7,526,061)	(4,563,162)		
Net Operating Result Excluding Rates	- • _	(4,795,635)	(4,395,999)	(900,241)		
Adjustments for Cash Budget Requirements:						
Non-Cash Expenditure and Revenue						
Initial Recognition of Assets due to change in Regu	lations					
(Profit)/Loss on Asset Disposals		35,221	32,286	(791)		
Depreciation on Assets	2	2,532,920	2,321,843	1,845,440		
Capital Expenditure and Revenue						
Purchase Land Held for Resale	4	0	0	0	No budget	0
Purchase Land and Buildings	4	(1,040,000)	(953,333)	(24,491)	-97%	(928,843)
Purchase Infrastructure Assets - Roads	4	(2,300,249)	(2,108,562)	(143,477)	-93%	(1,965,084)
Purchase Infrastructure Assets - Parks	4	(273,499)	(250,707)	(46,313)	-82%	(204,395)
Purchase Infrastructure Assets - Footpaths	4	(25,000)	(22,917)	(880)	-96%	(22,037)
Purchase Plant and Equipment	4	(278,957)	(255,711)	(173,989)	-32%	(81,722)
Purchase Furniture and Equipment	4	(50,000)	(45,833)	(13,186)	-71%	(32,647)
Proceeds from Disposal of Assets		87,500	80,208	50,455	-37%	29,753
Transfers to Reserves (Restricted Assets)	6	(1,581,238)	(1,449,468)	(1,639,011)	13%	189,543
Transfers from Reserves (Restricted Assets)	6	(222,235)	(203,715)	0	-100%	(203,715)
D Estimated Surplus/(Deficit) July 1 B/Fwd	7	2,350,190	2,350,190	3,811,415		
Amount Raised from General Rates		2,635,869	2,635,869	2,859,020		
Net Current Assets - Surplus (Deficit)	8	(2,925,113)	(2,265,848)	5,623,952		

٩DD

Shire of Menzies

STATEMENT OF COMPREHENSIVE INCOME NET CURRENT ASSETS For the Period ended 31 May 2017

CURRENT ASSETS Cash and Cash Equivalents 2,630,085 1,978,422 4,608,508 Restricted Cash 2,630,085 1,978,422 4,608,508 Restricted Cash - Reserves 2,666,393 1,639,011 4,305,404 Receivables 0 0 0 -Rates Outstanding 630,998 459,443 1,090,441 Sundry Debtors 1,059,993 (924,737) 135,256 -Provision For Doubtful Debts (99,540) 0 (99,540) -Gst Receivable 212,314 (179,096) 33,218 -Accrued Income/Payments In Advance 0 12,869 12,869 Inventories 0 1,802 420,004 (92,179		Brought Forward Actual \$	Movement Actual \$	YTD Actual \$
Cash and Cash Equivalents	Surplus Deficit Brought Forward	3,811,415	1,812,537	5,623,952
-Unresticted Cash - Reserves Restricted Cash - Reserves Restricted Cash - Reserves Receivables Receivables Reserves Reserves Reserves Receivables Reserves R				
Restricted Cash - Reserves	·			
Receivables 0 0 -Rates Outstanding 630,998 459,443 1,090,441 -Sundry Debtors 1,059,993 (924,737) 135,256 -Provision For Doubtful Debts (99,540) 0 (99,540) -Gst Receivable 212,314 (179,096) 33,218 -Accrued Income/Payments In Advance 0 12,869 12,869 Inventories 0 12,991,238 10,098,683 Inventories 5,252 12,528 Paul Alexander 6,241,200 (92,179) -Accrued Salaries & Wages <td></td> <td></td> <td></td> <td></td>				
Rates Outstanding 630,998 459,443 1,090,441 Sundry Debtors 1,059,993 (924,737) 135,256 -Provision For Doubtful Debts (99,540) 0 (99,540) -Gst Receivable 212,314 (179,096) 33,218 -Accrued Income/Payments In Advance 0 12,869 12,869 Inventories 0 7,203 5,325 12,528 Fuel, Oil & Materials on Hand 7,203 5,325 12,528 Trade and Other Payables 7,107,446 2,991,238 10,098,683 LESS CURRENT LIABILITIES Trade and Other Payables (512,182) 420,004 (92,179) -Accrued Salaries & Wages (30,293) 30,293 0 -Income Received In Advance (26,321) 0 (26,321) -Gst Payable (10,293) (15,209) (25,502) -Payroll Creditors (44,302) 18,975 (25,327) -Accrued Expenses (6,247) 6,247 0 -Provision For Annual Leave (59,740) 0 (59,740)		2,666,393		4,305,404
-Sundry Debtors 1,059,993 (924,737) 135,256 -Provision For Doubtful Debts (99,540) 0 (99,540) -Gst Receivable 212,314 (179,096) 33,218 -Accrued Income/Payments In Advance 0 12,869 12,869 Inventories 0 12,869 12,869 Inventories 0 12,869 12,869 Inventories 0 12,869 12,869 Inventories 0 12,869 12,869 -Fuel, Oil & Materials on Hand 7,203 5,325 12,528 -EUSS CURRENT LIABILITIES Trade and Other Payables -Sundry Creditors (512,182) 420,004 (92,179) -Accrued Salaries & Wages (30,293) 30,293 0 (26,321) -Gst Payable (10,293) (15,209) (25,502) -Payroll Creditors (44,302) 18,975 (25,327) -Accrued Expenses (6,247) 6,247 0 -Provision For Annual Leave (59,740) 0 (59,740) -Provision For Long Service Leave (Currrent) (18,535) (4,071) (22,605) -Provision For Long Service Leave (Currrent) (18,535) (4,071) (22,605) -(707,913) 456,239 (251,674) -Less Reserves - restricted Cash (2,666,393) (1,639,011) (4,305,404) -Add back Cash Backed Provision for Leave 78,275 4,071 82,346 -Adjustment for Trust 0 0 0 0 0 0			-	-
-Provision For Doubtful Debts (99,540) 0 (99,540) -Gst Receivable 212,314 (179,096) 33,218 -Accrued Income/Payments In Advance 0 12,869 12,869 Inventories 0 7,203 5,325 12,528 Fuel, Oil & Materials on Hand 7,203 5,325 12,528 7,107,446 2,991,238 10,098,683 LESS CURRENT LIABILITIES Trade and Other Payables -Sundry Creditors (512,182) 420,004 (92,179) -Accrued Salaries & Wages (30,293) 30,293 0 -Income Received In Advance (26,321) 0 (26,321) -Gst Payable (10,293) (15,209) (25,502) -Payroll Creditors (44,302) 18,975 (25,327) -Accrued Expenses (6,247) 6,247 0 Provision For Annual Leave (59,740) 0 (59,740) -Provision For Long Service Leave (Currrent) (18,535) (4,071) (22,605) Unadjusted Net Current Assets 6,399,533 <td< td=""><td>_</td><td>ŕ</td><td>,</td><td></td></td<>	_	ŕ	,	
-Gst Receivable 212,314 (179,096) 33,218 -Accrued Income/Payments In Advance 0 12,869 12,869 Inventories 0 12,869 12,869 Inventories 0 5,325 12,528 Fuel, Oil & Materials on Hand 7,203 5,325 12,528 1,107,446 2,991,238 10,098,683 1,107,446 2,991,238 10,098,683 1,107,446 2,991,238 10,098,683 1,107,446 2,991,238 10,098,683 1,107,446 2,991,238 10,098,683 1,107,446 2,991,238 10,098,683 1,107,446 2,991,238 10,098,683 1,107,446 2,991,238 10,098,683 1,107,1446 2,991,238 10,098,683 1,107,146 2,991,238 10,098,683 1,10,098 30,293 30,293 0 1,1009 1,1009 1,1009 1,1009 1,1009 1,1009 1,1009 1,1009 1,1009 1,1009 1,1009 1,10		, , , , , , , , , , , , , , , , , , ,	`	
Accrued Income/Payments In Advance				
Inventories			,	
Fuel, Oil & Materials on Hand 7,203 5,325 12,528 7,107,446 2,991,238 10,098,683	•	Ü	12,869	
LESS CURRENT LIABILITIES Trade and Other Payables -Sundry Creditors (512,182) 420,004 (92,179) -Accrued Salaries & Wages (30,293) 30,293 0 -Income Received In Advance (26,321) 0 (26,321) -Gst Payable (10,293) (15,209) (25,502) -Payroll Creditors (44,302) 18,975 (25,327) -Accrued Expenses (6,247) 6,247 0 Provisions 0 (59,740) 0 (59,740) -Provision For Annual Leave (59,740) 0 (59,740) -Provision For Long Service Leave (Currrent) (18,535) (4,071) (22,605) -Provision For Long Service Leave (Currrent) (707,913) 456,239 (251,674) Unadjusted Net Current Assets 6,399,533 3,447,477 9,847,010 Less Reserves - restricted Cash (2,666,393) (1,639,011) (4,305,404) Add back Cash Backed Provision for Leave 78,275 4,071 82,346 Adjustment for Trust 0 0 0		7 202	E 225	•
LESS CURRENT LIABILITIES Trade and Other Payables (512,182) 420,004 (92,179) -Sundry Creditors (30,293) 30,293 0 -Accrued Salaries & Wages (30,293) 30,293 0 -Income Received In Advance (26,321) 0 (26,321) -Gst Payable (10,293) (15,209) (25,502) -Payroll Creditors (44,302) 18,975 (25,327) -Accrued Expenses (6,247) 6,247 0 Provisions 0 0 (59,740) 0 (59,740) -Provision For Annual Leave (59,740) 0 (59,740) 0 (59,740) -Provision For Long Service Leave (Currrent) (18,535) (4,071) (22,605) -Provision For Long Service Leave (Currrent) (707,913) 456,239 (251,674) Unadjusted Net Current Assets 6,399,533 3,447,477 9,847,010 Less Reserves - restricted Cash (2,666,393) (1,639,011) (4,305,404) Add back Cash Backed Provision for Leave 78,275 4,071 82,346 Adjustment for Trust 0	-ruei, Oii & ivialeriais oii Hariu			
Trade and Other Payables -Sundry Creditors (512,182) 420,004 (92,179) -Accrued Salaries & Wages (30,293) 30,293 0 -Income Received In Advance (26,321) 0 (26,321) -Gst Payable (10,293) (15,209) (25,502) -Payroll Creditors (44,302) 18,975 (25,327) -Accrued Expenses (6,247) 6,247 0 Provisions 0 59,740) 0 (59,740) -Provision For Annual Leave (59,740) 0 (59,740) -Provision For Long Service Leave (Currrent) (18,535) (4,071) (22,605) Unadjusted Net Current Assets 6,399,533 3,447,477 9,847,010 Less Reserves - restricted Cash (2,666,393) (1,639,011) (4,305,404) Add back Cash Backed Provision for Leave 78,275 4,071 82,346 Adjustment for Trust 0 0 0		7,107,440	2,991,230	10,090,003
Trade and Other Payables -Sundry Creditors (512,182) 420,004 (92,179) -Accrued Salaries & Wages (30,293) 30,293 0 -Income Received In Advance (26,321) 0 (26,321) -Gst Payable (10,293) (15,209) (25,502) -Payroll Creditors (44,302) 18,975 (25,327) -Accrued Expenses (6,247) 6,247 0 Provisions 0 59,740) 0 (59,740) -Provision For Annual Leave (59,740) 0 (59,740) -Provision For Long Service Leave (Currrent) (18,535) (4,071) (22,605) Unadjusted Net Current Assets 6,399,533 3,447,477 9,847,010 Less Reserves - restricted Cash (2,666,393) (1,639,011) (4,305,404) Add back Cash Backed Provision for Leave 78,275 4,071 82,346 Adjustment for Trust 0 0 0	LESS CURRENT LIABILITIES			
-Sundry Creditors (512,182) 420,004 (92,179) -Accrued Salaries & Wages (30,293) 30,293 0 -Income Received In Advance (26,321) 0 (26,321) -Gst Payable (10,293) (15,209) (25,502) -Payroll Creditors (44,302) 18,975 (25,327) -Accrued Expenses (6,247) 6,247 0 -Provisions (59,740) 0 (59,740) -Provision For Annual Leave (59,740) 0 (59,740) -Provision For Long Service Leave (Currrent) (18,535) (4,071) (22,605) (707,913) 456,239 (251,674) Unadjusted Net Current Assets (2,666,393) (1,639,011) (4,305,404) Add back Cash Backed Provision for Leave 78,275 4,071 82,346 Adjustment for Trust 0 0 0				
-Accrued Salaries & Wages (30,293) 30,293 0 -Income Received In Advance (26,321) 0 (26,321) -Gst Payable (10,293) (15,209) (25,502) -Payroll Creditors (44,302) 18,975 (25,327) -Accrued Expenses (6,247) 6,247 0 -Provisions (59,740) 0 (59,740) -Provision For Annual Leave (59,740) 0 (59,740) -Provision For Long Service Leave (Current) (18,535) (4,071) (22,605)		(512.182)	420.004	(92.179)
-Income Received In Advance (26,321) 0 (26,321) -Gst Payable (10,293) (15,209) (25,502) -Payroll Creditors (44,302) 18,975 (25,327) -Accrued Expenses (6,247) 6,247 0 Provisions 0 (59,740) 0 (59,740) -Provision For Annual Leave (59,740) 0 (59,740) -Provision For Long Service Leave (Currrent) (18,535) (4,071) (22,605) (707,913) 456,239 (251,674) Unadjusted Net Current Assets 6,399,533 3,447,477 9,847,010 Less Reserves - restricted Cash (2,666,393) (1,639,011) (4,305,404) Add back Cash Backed Provision for Leave 78,275 4,071 82,346 Adjustment for Trust 0 0 0	•	, ,		` ' '
-Gst Payable (10,293) (15,209) (25,502) -Payroll Creditors (44,302) 18,975 (25,327) -Accrued Expenses (6,247) 6,247 0 Provisions 0 0 (59,740) 0 (59,740) -Provision For Long Service Leave (Currrent) (18,535) (4,071) (22,605) (707,913) 456,239 (251,674) Unadjusted Net Current Assets 6,399,533 3,447,477 9,847,010 Less Reserves - restricted Cash (2,666,393) (1,639,011) (4,305,404) Add back Cash Backed Provision for Leave 78,275 4,071 82,346 Adjustment for Trust 0 0 0	•	,	•	(26,321)
-Accrued Expenses (6,247) 6,247 0 Provisions 0 0 (59,740) 0 (59,740) -Provision For Long Service Leave (Currrent) (18,535) (4,071) (22,605) (707,913) 456,239 (251,674) Unadjusted Net Current Assets 6,399,533 3,447,477 9,847,010 Less Reserves - restricted Cash Add back Cash Backed Provision for Leave Adjustment for Trust (2,666,393) (1,639,011) (4,305,404) Adjustment for Trust 0 0 0	-Gst Payable	,	(15,209)	, ,
-Accrued Expenses (6,247) 6,247 0 Provisions 0 0 (59,740) 0 (59,740) -Provision For Long Service Leave (Currrent) (18,535) (4,071) (22,605) (707,913) 456,239 (251,674) Unadjusted Net Current Assets 6,399,533 3,447,477 9,847,010 Less Reserves - restricted Cash (2,666,393) (1,639,011) (4,305,404) Add back Cash Backed Provision for Leave 78,275 4,071 82,346 Adjustment for Trust 0 0 0	-Payroll Creditors	(44,302)	18,975	(25,327)
-Provision For Annual Leave (59,740) 0 (59,740) -Provision For Long Service Leave (Currrent) (18,535) (4,071) (22,605) (707,913) 456,239 (251,674) Unadjusted Net Current Assets 6,399,533 3,447,477 9,847,010 Less Reserves - restricted Cash Add back Cash Backed Provision for Leave Adjustment for Trust (2,666,393) (1,639,011) (4,305,404) Adjustment for Trust 0 0 0	-Accrued Expenses	(6,247)	6,247	
Provision For Long Service Leave (Currrent) (18,535) (4,071) (22,605) (707,913) 456,239 (251,674) Unadjusted Net Current Assets 6,399,533 3,447,477 9,847,010 Less Reserves - restricted Cash Add back Cash Backed Provision for Leave Adjustment for Trust (2,666,393) (1,639,011) (4,305,404) Adjustment for Trust 0 0 0	Provisions			0
Unadjusted Net Current Assets (707,913) 456,239 (251,674) 6,399,533 3,447,477 9,847,010 Less Reserves - restricted Cash Add back Cash Backed Provision for Leave Adjustment for Trust (2,666,393) (1,639,011) (4,305,404) Adjustment for Trust 0 0 0	-Provision For Annual Leave	(59,740)	0	(59,740)
Unadjusted Net Current Assets 6,399,533 3,447,477 9,847,010 Less Reserves - restricted Cash (2,666,393) (1,639,011) (4,305,404) Add back Cash Backed Provision for Leave 78,275 4,071 82,346 Adjustment for Trust 0 0 0	-Provision For Long Service Leave (Currrent)	(18,535)	(4,071)	(22,605)
Less Reserves - restricted Cash Add back Cash Backed Provision for Leave Adjustment for Trust (2,666,393) (1,639,011) (4,305,404) 78,275 4,071 82,346 0 0 0			181	
Add back Cash Backed Provision for Leave 78,275 4,071 82,346 Adjustment for Trust 0 0 0	Unadjusted Net Current Assets	6,399,533	3,447,477	9,847,010
Add back Cash Backed Provision for Leave 78,275 4,071 82,346 Adjustment for Trust 0 0 0	Lange Barrage and State d Oach	(0.000.000)	(4,000,044)	(4.005.404)
Adjustment for Trust 0 0 0 0		,	, , , ,	, , ,
			•	
Adjusted net current assets 3,811,415 1,812,536 5,623,951	Aujustilletit für Trust	U	U	U
	Adjusted net current assets	3,811,415	1,812,536	5,623,951



1. SIGNIFICANT ACCOUNTING POLICIES

The significant accounting policies which have been adopted in the preparation of this financial report are:

(a) Basis of Accounting

This document has been prepared in accordance with applicable Australian Accounting Standards (as they apply to local government and not-for-profit entities), Australian Accounting Interpretations, other authoratative pronouncements of the Australian Accounting Standards Board, the Local Government Act 1995 and accompanying regulations.

Except for the statment of Financial Activity information, the document has also been prepared on the accrual basis and is based on historical costs, modified, where applicable, by the measurement at fair value of selected non-current assets, financial assets and liabilities.

(b) The Local Government Reporting Entity

All Funds through which the Council controls resources to carry on its functions have been included in the financial statements forming part of this budget.

In the process of reporting on the local government as a single unit, all transactions and balances between those funds (for example, loans and transfers between Funds) have been eliminated.

All monies held in the Trust Fund are excluded from the financial statements, but a separate statement of those monies appears at Note 16 to this document.

(c) Rounding Off Figures

All figures shown in this budget, other than a rate in the dollar, are rounded to the nearest dollar.

(d) Rates, Grants, Donations and Other Contributions

Rates, grants, donations and other contributions are recognised as revenues when the local government obtains control over the assets comprising the contributions.

Control over assets acquired from rates is obtained at the commencement of the rating period or, where earlier, upon receipt of the rates.

(e) Goods and Services Tax

Revenues, expenses and assets are recognised net of the amount of GST, except where the amount of GST incurred is not recoverable from the Australian Taxation Office (ATO).

Receivables and payables are stated inclusive of GST receivable or payable. The net amount of GST recoverable from, or payable to the ATO, is included with receivables or payables in the statement of financial position.

Cash flows are presented on a gross basis. The GST components of cash flows arising from investing or financing activities which are recoverable from, or payable to the ATO, are presented as operating cash flows.

(f) Superannuation

The Council contributes to a number of superannuation funds on behalf of employees. All funds to which the Council contributes are defined contribution plans.

1. SIGNIFICANT ACCOUNTING POLICIES (Continued)

(g) Cash and Cash Equivalents

Cash and cash equivalents include cash on hand, cash at bank, deposits available on demand with banks, other short term highly liquid investments with original maturities of three months or less that are readily convertible to known amounts of cash and which are subject to an insignificant risk of changes in value and bank overdrafts.

Bank overdrafts are shown as short term borrowings in current liabilities on the statement of financial position.

(h) Trade and Other Receivables

Trade and other receivables include amounts due from ratepayers for unpaid rates and service charges and

Receivables expected to be collected within 12 months of the end of the reporting period are classified as current assets. All other receivables are classified as non-current assets.

Collectibility of trade and other receivables is reviewed on an ongoing basis. Debts that are known to be uncollectible are written off when identified. An allowance for doubtful debts is raised when there is objective evidence that they will not be collectible.

(i) Inventories

General

Inventories are measured at the lower of cost and net realisable value.

Net realisable value is the estimated selling price in the ordinary course of business less the estimated costs of completion and the estimated costs necessary to make the sale.

Land Held for Resale

Land purchased for development and/or resale is valued at the lower of cost and net realisable value. Cost includes the cost of acquisition, development, borrowing costs and holding costs until completion of development. Finance costs and holding charges incurred after development is completed are expensed.

Gains and losses are recognised in the statement of comprehensive income at the time of signing an unconditional contract of sale if significant risks and rewards, and effective control over the land, are passed on to the buyer at this point.

Land held for resale is classified as current except where it is held as non-current based on Council's intention to release for sale.

1. SIGNIFICANT ACCOUNTING POLICIES (Continued)

(j) Fixed Assets

Each class of fixed assets is carried at cost or fair value as indicated less, where applicable, any accumulated depreciation or impairment losses.

Mandatory Requirement to Revalue Non-Current Assets

Effective from 1 July 2012, the Local Government (Financial Management) Regulations were amended and the measurement of non-current assets at fair value became mandatory.

The amendments allow for a phasing in of fair value in relation to fixed assets over three years as follows:

- (a) for the financial year ending on 30 June 2016, the fair value of all of the assets of the local government that are plant and equipment; and
- (b) for the financial year ending on 30 June 2017, the fair value of all of the assets of the local government -
 - (i) that are plant and equipment; and
 - (ii) that are -
 - (I) land and buildings; or
 - (II) infrastructure;

and

(c) for a financial year ending on or after 30 June 2018, the fair value of all of the assets of the local government.

Council has adopted the process of adopting Fair Value in accordance with the Regulations.

Land Under Control

In accordance with local Government (Financial Management) Regulation 16 (a), the Council is required to include as an asset (by 30 June 2013), Crown Land operated by the local government as a golf course, showground, racecourse or other sporting or recreational facility of State or regional significance.

Upon initial recognition, these assets were recorded at cost in accordance with AASB 116. They were then classified as Land and revalued along with other land in accordance with other policies detailed in this Note.

Whilst they were initially recorded at cost, fair value at the date of acquisition was deemed cost as per AASB 116.

Consequently, these assets were initially recognised at cost but revalued along with other items of Land and Buildings at 30 June 2013.

1. SIGNIFICANT ACCOUNTING POLICIES (Continued)

(j) Fixed Assets (Continued)

Depreciation of Non-Current Assets

All non-current assets having a limited useful life are systematically depreciated over their useful lives in a manner which reflects the consumption of the future economic benefits embodied in those assets.

Assets are depreciated from the date of acquisition or, in respect of internally constructed assets, from the time the asset is completed and held ready for use.

Depreciation is recognised on a straight-line basis, using rates which are reviewed each reporting period. Major depreciation periods are:

Buildings	30 to 50 years
Furniture and Equipment	4 to 10 years
Plant and Equipment	5 to 15 years

Sealed roads and streets

formation not depreciated pavement 50 years

seal

bituminous sealsasphalt surfaces20 years25 years

Gravel roads

formation not depreciated pavement 50 years gravel sheet 12 years

Formed roads (unsealed)

formation not depreciated

pavement 50 years
Footpaths - slab 40 years
Sewerage piping 100 years
Water supply piping & drainage systems 75 years

The assets residual values and useful lives are reviewed, and adjusted if appropriate, at the end of each reporting period.

An asset's carrying amount is written down immediately to its recoverable amount if the asset's carrying amount is greater than its estimated recoverable amount.

Gains and losses on disposals are determined by comparing proceeds with with the carrying amount. These gains and losses are included in the statement of comprehensive income. When revalued assets are sold, amounts included in the revaluation surplus relating to that asset are transferred to retained earnings.

Capitalisation Threshold

Expenditure on items of equipment under \$5,000 is not capitalised. Rather, it is recorded on an asset inventory listing.

1. SIGNIFICANT ACCOUNTING POLICIES (Continued)

(k) Impairment

In accordance with Australian Accounting Standards the Council's assets, other than inventories, are assessed at each reporting date to determine whether there is any indication they may be impaired.

Where such an indication exists, an impairment test is carried out on the asset by comparing the recoverable amount of the asset, being the higher of the asset's fair value less costs to sell and value in use, to the asset's carrying amount.

Any excess of the asset's carrying amount over its recoverable amount is recognised immediately in profit or loss, unless the asset is carried at a revalued amount in accordance with another standard (eg AASB 116). Any impairment loss of a revalued asset is treated as a revaluation decrease in accordance with that other standard.

For non-cash generating assets such as roads, drains, public buildings and the like, value in use is represented by the depreciated replacement cost of the asset.

(I) Trade and Other Payables

Trade and other payables represent liabilities for goods and services provided to the Council prior to the end of the financial year that are unpaid and arise when the Council becomes obliged to make future payments in respect of the purchase of these goods and services. The amounts are unsecured, are recognised as a current liability and are normally paid within 30 days of recognition.

(m) Employee Benefits

Provision is made for the Council's liability for employee benefits arising from services rendered by employees to the end of the reporting period. Employee benefits that are expected to be settled within one year have been measured at the amounts expected to be paid when the liability is settled. Employee benefits payable later than one year have been measured at the present value of the estimated future cash outflows to be made for those benefits. In determining the liability, consideration is given to the employee wage increases and the probability the employee may not satisfy vesting requirements. Those cash flows are discounted using market yields on national government bonds with terms to maturity matching the expected timing of cash flows.

(n) Borrowing Costs

Borrowing costs are recognised as an expense when incurred except where they are directly attributable to the acquisition, construction or production of a qualifying asset. Where this is the case, they are capitalised as part of the cost of the particular asset.

(o) Provisions

Provisions are recognised when:

- a) the Council has a present legal or constructive obligation as a result of past events;
- b) for which it is probable that an outflow of economic benefits will result; and
- c) that outflow can be reliably measured.

Provisions are measured using the best estimate of the amounts required to settle the obligation at the end of the reporting period.

1. SIGNIFICANT ACCOUNTING POLICIES (Continued)

(p) Current and Non-Current Classification

In the determination of whether an asset or liability is current or non-current, consideration is given to the time when each asset or liability is expected to be settled. The asset or liability is classified as current if it is expected to be settled within the next 12 months, being the Council's operational cycle. In the case of liabilities where the Council does not have the unconditional right to defer settlement beyond 12 months, such as vested long service leave, the liability is classified as current even if not expected to be settled within the next 12 months. Inventories held for trading are classified as current even if not expected to be realised in the next 12 months except for land held for resale where it is held as non-current based on Council's intentions to release for sale.

(q) Comparative Figures

Where required, comparative figures have been adjusted to conform with changes in presentation of the current budget year.

(r) Budget Comparative Figures

Unless otherwise stated, the budget comparative figures shown in this budget document relate to the original budget estimate for the relevant item of disclosure.

REVENUES AND EXPENSES		2016/17	2016/17
Net Result from Ordinary Activities was arrived at after: (i) Charging as Expenses: 2 Depreciation By Class Land and Buildings 249,260 306,193 Furniture and Equipment 5,802 9,357 Plant and Equipment 421,287 237,165 Roads 1,773,871 1,250,187 Footpaths 3,940 3,379 Parks and Ovals 4,440 29,319 Infrastructure Other 74,320 9,840 2,532,920 1,845,440 (ii) Crediting as Revenues: 3 Interest Earnings Investments 80,000 57,773 - Other Funds 80,000 57,773 - Other Funds 10,000 62,030 Other Interest Revenue (refer note 13) 112,539 92,328		Budget	
Activities was arrived at after: (i) Charging as Expenses: 2 Depreciation By Class	REVENUES AND EXPENSES	\$	\$
2 Depreciation By Class Land and Buildings 249,260 306,193 Furniture and Equipment 5,802 9,357 Plant and Equipment 421,287 237,165 Roads 1,773,871 1,250,187 Footpaths 3,940 3,379 Parks and Ovals 4,440 29,319 Infrastructure Other 74,320 9,840 2,532,920 1,845,440 (ii) Crediting as Revenues: 3 Interest Earnings Investments 80,000 57,773 - Reserve Funds 80,000 57,773 - Other Funds 10,000 62,030 Other Interest Revenue (refer note 13) 112,539 92,328			
By Class Land and Buildings 249,260 306,193 Furniture and Equipment 5,802 9,357 Plant and Equipment 421,287 237,165 Roads 1,773,871 1,250,187 Footpaths 3,940 3,379 Parks and Ovals 4,440 29,319 Infrastructure Other 74,320 9,840 (ii) Crediting as Revenues: 3 Interest Earnings Investments 80,000 57,773 - Other Funds 80,000 57,773 - Other Funds 10,000 62,030 Other Interest Revenue (refer note 13) 112,539 92,328	(i) Charging as Expenses:		
Land and Buildings 249,260 306,193 Furniture and Equipment 5,802 9,357 Plant and Equipment 421,287 237,165 Roads 1,773,871 1,250,187 Footpaths 3,940 3,379 Parks and Ovals 4,440 29,319 Infrastructure Other 74,320 9,840 2,532,920 1,845,440 (ii) Crediting as Revenues: 3 Interest Earnings Investments 80,000 57,773 - Reserve Funds 80,000 57,773 - Other Funds 10,000 62,030 Other Interest Revenue (refer note 13) 112,539 92,328	2 Depreciation		
Land and Buildings 249,260 306,193 Furniture and Equipment 5,802 9,357 Plant and Equipment 421,287 237,165 Roads 1,773,871 1,250,187 Footpaths 3,940 3,379 Parks and Ovals 4,440 29,319 Infrastructure Other 74,320 9,840 2,532,920 1,845,440 (ii) Crediting as Revenues: 3 Interest Earnings Investments 80,000 57,773 - Reserve Funds 80,000 57,773 - Other Funds 10,000 62,030 Other Interest Revenue (refer note 13) 112,539 92,328	By Class		
Plant and Equipment 421,287 237,165 Roads 1,773,871 1,250,187 Footpaths 3,940 3,379 Parks and Ovals 4,440 29,319 Infrastructure Other 74,320 9,840 2,532,920 1,845,440 (ii) Crediting as Revenues: 3 Interest Earnings Investments 80,000 57,773 - Reserve Funds 80,000 57,773 - Other Funds 10,000 62,030 Other Interest Revenue (refer note 13) 112,539 92,328	<u> </u>	249,260	306,193
Roads 1,773,871 1,250,187 Footpaths 3,940 3,379 Parks and Ovals 4,440 29,319 Infrastructure Other 74,320 9,840 2,532,920 1,845,440 (ii) Crediting as Revenues: 3 Interest Earnings Investments 80,000 57,773 - Reserve Funds 80,000 57,773 - Other Funds 10,000 62,030 Other Interest Revenue (refer note 13) 112,539 92,328	Furniture and Equipment	5,802	9,357
Footpaths 3,940 3,379 Parks and Ovals 4,440 29,319 Infrastructure Other 74,320 9,840 2,532,920 1,845,440 (ii) Crediting as Revenues: 3 Interest Earnings Investments - Reserve Funds 80,000 57,773 - Other Funds 10,000 62,030 Other Interest Revenue (refer note 13) 112,539 92,328	Plant and Equipment	421,287	237,165
Parks and Ovals 4,440 29,319 Infrastructure Other 74,320 9,840 2,532,920 1,845,440 (ii) Crediting as Revenues: 3 Interest Earnings Investments 80,000 57,773 - Other Funds 80,000 62,030 Other Interest Revenue (refer note 13) 112,539 92,328	Roads	1,773,871	1,250,187
Infrastructure Other	Footpaths	3,940	3,379
2,532,920 1,845,440 (ii) Crediting as Revenues: 3 Interest Earnings Investments 80,000 57,773 - Reserve Funds 80,000 57,773 - Other Funds 10,000 62,030 Other Interest Revenue (refer note 13) 112,539 92,328	Parks and Ovals	4,440	29,319
(ii) Crediting as Revenues: 3 Interest Earnings Investments - Reserve Funds 80,000 57,773 - Other Funds 10,000 62,030 Other Interest Revenue (refer note 13) 112,539 92,328	Infrastructure Other	74,320	9,840
3 Interest Earnings Investments - Reserve Funds 80,000 57,773 - Other Funds 10,000 62,030 Other Interest Revenue (refer note 13) 112,539 92,328		2,532,920	1,845,440
Investments 80,000 57,773 - Reserve Funds 80,000 57,773 - Other Funds 10,000 62,030 Other Interest Revenue (refer note 13) 112,539 92,328	(ii) Crediting as Revenues:		
- Reserve Funds 80,000 57,773 - Other Funds 10,000 62,030 Other Interest Revenue (refer note 13) 112,539 92,328	3 Interest Earnings		
- Other Funds 10,000 62,030 Other Interest Revenue (refer note 13) 112,539 92,328	Investments		
Other Interest Revenue (refer note 13) 112,539 92,328	- Reserve Funds	80,000	57,773
		10,000	62,030
202,539 212,131	Other Interest Revenue (refer note 13)		
		202,539	212,131

REVENUES AND EXPENSES (Continued)

Statement of Objective

In order to discharge its responsibilities to the community, Council has developed a set of operational and financial objectives. These objectives have been established both on an overall basis and for each of its broad activities/programs.

COMMUNITY VISION

The Shire will endeavour to provide the community services and facilities to meet the needs of the members of the Community and enable them to enjoy a pleasant and healthy way of life.

Council operations as disclosed in this budget encompass the following service orientated activities/programs:

GOVERNANCE

Administration and operation of facilities and services to members of council. Other costs that relate to the task of assisting elected members and electors on matters which do not concern specific council services.

GENERAL PURPOSE FUNDING

Rates, general purpose government grants and interest revenue.

LAW, ORDER, PUBLIC SAFETY

Supervision of various local laws . Fire prevention and animal control.

HEALTH

Monitor and control health standards within the community, provide support and assistance for Emergency Services. Analysical services.

EDUCATION AND WELFARE

Support of educational facilities within the Shire and of any external resources necessary to assist with educational programs for all residents.

HOUSING

Provision and maintenance of staff housing.

COMMUNITY AMENITIES

Maintain refuse sites and Menzies and Kookynie. Provision of public toilets to both townsites.

RECREATION AND CULTURE

Provide a library and museum. Maintenance and operations of Town Hall, sports oval and other recreation facilities.

TRANSPORT

Construction and maintenance of raods, drainage works and traffic signs. Maintenance of airstrips at Menzies and Kookynie.

ECONOMIC SERVICES

Building Control, provision of power and water supplies. Supply and maintenance of television re-

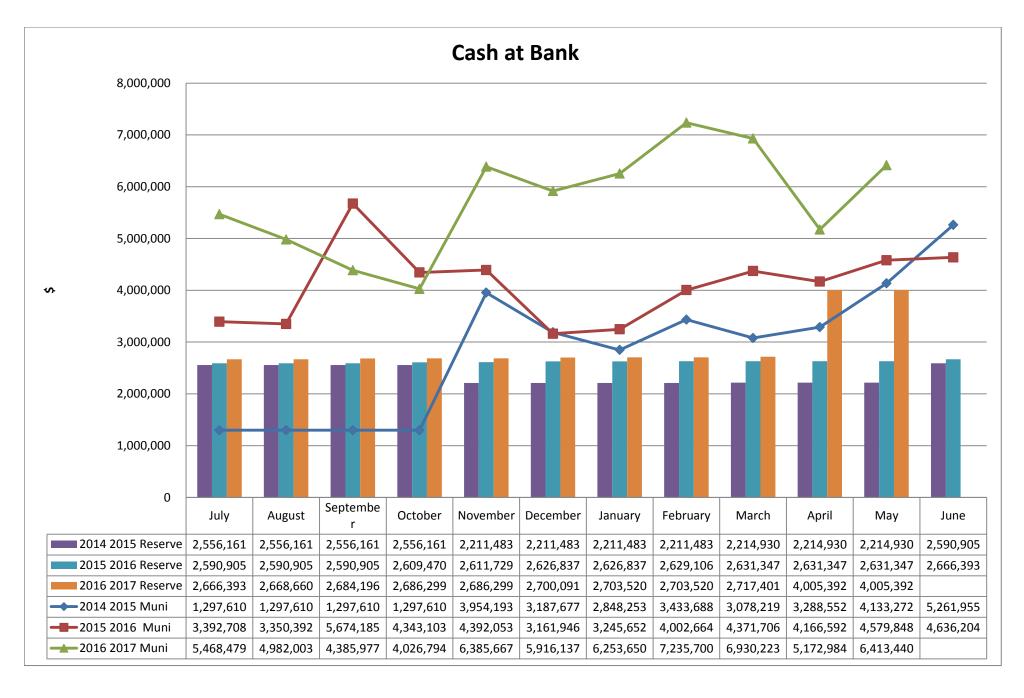
OTHER PROPERTY & SERVICES

Public works operations, plant repairs and operation costs. Cost of Administration.

4 ACQUISITION OF ASSETS Budget S The following assets are budgeted to be acquired during the year: By Program Governance 45,000 Ceneral Purpose Funding 0 Law, Order, Public Safety 10,000 Health 0 Education and Welfare 406,000 Housing 144,000 Community Amenities 65,000 Recreation and Culture 273,000	ay-17 tual \$
The following assets are budgeted to be acquired during the year: By Program Governance 45,000 General Purpose Funding 0 Law, Order, Public Safety 10,000 Health 0 Education and Welfare 406,000 Housing 144,000 Community Amenities 65,000 Recreation and Culture 273,000	0
Governance 45,000 General Purpose Funding 0 Law, Order, Public Safety 10,000 Health 0 Education and Welfare 406,000 Housing 144,000 Community Amenities 65,000 Recreation and Culture 273,000	
General Purpose Funding0Law, Order, Public Safety10,000Health0Education and Welfare406,000Housing144,000Community Amenities65,000Recreation and Culture273,000	
Law, Order, Public Safety10,000Health0Education and Welfare406,000Housing144,000Community Amenities65,000Recreation and Culture273,000	n
Health0Education and Welfare406,000Housing144,000Community Amenities65,000Recreation and Culture273,000	3
Education and Welfare406,000Housing144,000Community Amenities65,000Recreation and Culture273,000	2,009
Housing 144,000 Community Amenities 65,000 Recreation and Culture 273,000	0
Community Amenities 65,000 Recreation and Culture 273,000	0
Recreation and Culture 273,000	0
	0
	0
Transport 2,697,705 6	29,105
Economic Services 275,000	44,304
Other Property and Services 52,000	13,186
3,967,705 6	88,604
By Class	
Purchase Land Held for Resale 0	0
Purchase Land and Buildings 1,040,000	24,491
Purchase Infrastructure Assets - Roads 2,300,249 4	29,746
	46,313
Purchase Infrastructure Assets - Footpaths 25,000	880
	72 000
	73,989
3,967,7056	13,186 88,604

A detailed breakdown of acquisitions on an individual asset basis can be found in the supplementary information attached to this document as follows:

⁻ Asset Acquisition Program



12.2.1.1 Monthly Financial Reports May 2017

5. RATING INFORMATION - 2016/17 FINANCIAL YEAR

		Rate in	Number	Rateable	2016/17	2016/17	2016/17	2016/17	2016/17
RAT	E TYPE	\$	of	Value	Actual	Actual	Actual	Actual	Budget
			Properties	\$	Rate	Interim	Back	Total	\$
					Revenue	Rates	Rates	Revenue	
					\$	\$	\$	\$	
Diffe	rential Rates								
01	GRV Vacant	8.2000	3	878	1,070			1,070	1,070
02	GRV General	8.1800	29	90,187	110,253			110,253	110,253
09	UV Mining Lease	15.7000	230	2,968,889	1,891,012	173,150		2,064,162	1,891,012
13	UV Exploration Lease	14.4750	206	471,131	325,479			325,479	325,479
14	UV Prospecting	14.2600	230	101,670	71,297			71,297	71,297
12	UV Pastoral	8.0000	18	46,986	58,732			58,732	58,732
13	UV Other	8.0000	118	36,624	45,780			45,780	45,780
	Sub-Totals		834	3,716,365	2,503,624	0	0	2,676,774	2,503,623
		Minimum				_			
Mini	mum Rates	\$							
01	GRV Vacant	306	213	58,293	65,178			65,178	65,178
02	GRV General	306	10	1,266,904	3,060			3,060	3,060
09	UV Mining Lease	306	68	9,124,186	20,808			20,808	20,808
13	UV Exploration Lease	270	161	1,926,911	43,470			43,470	43,470
14	UV Prospecting	240	191	574,295	45,840			45,840	45,840
12	UV Pastoral	306	8	704,009	2,448			2,448	2,448
13	UV Other	206	7	543,776	1,442			1,442	1,442
	Sub-Totals		658	14,198,374	182,246	0	0	182,246	182,246
Disc	ounts							0	(50,000)
Tota	I Amount of General Rates							2,859,020	2,635,869
Spec	cified Area Rates							0	
Tota	l Rates							2,859,020	2,635,869

6. FEES & CHARGES REVENUE	2016/17 Budget \$	2016/17 Actual \$
Governance	0	0
General Purpose Funding	5,544	7,650
Law, Order, Public Safety	200	168
Health	0	0
Education and Welfare	0	0
Housing	57,000	57,964
Community Amenities	6,480	8,095
Recreation & Culture	550	272
Transport	0	0
Economic Services	54,900	80,867
Other Property & Services	500	1,893
	125,174	156,908

SHIRE OF MENZIES For the Period ended 31 May 2017

7. RESERVES - CASH BACKED

	Actual 2017	Actual 2017	Actual 2017	Actual 2017	Budget 2017	Budget 2017	Budget 2017	Budget 2017	Actual 2016	Actual 2016	Actual 2016	Actual 2016
	Opening Balance \$	Transfer to \$	Transfer (from) \$	Closing Balance \$	Opening Balance \$	Transfer to \$	Transfer (from) \$	Closing Balance \$	Opening Balance \$	Transfer to \$	Transfer (from) \$	Closing Balance \$
Leave reserve	187,871	4,071	0	191,942	187,872	0	0	187,872	182,552	5,319	0	187,871
Plant reserve	558,156	512,094	0	1,070,249	558,156	500,000	(147,235)	910,921	476,743	16,772	0	493,515
Building reserve	684,086	466,048	0	1,150,134	684,086	451,226	0	1,135,312	730,328	18,396	0	748,724
TV reserve	16,388	355	0	16,743	16,388	0	0	16,388	14,912	1,477	0	16,389
Main street reserve	193,331	4,189	0	197,520	193,331	0	(65,000)	128,331	187,859	0	0	193,332
Staff amenities reserve	69,225	1,500	0	70,724	69,225	0	0	69,225	67,265	1,960	0	69,225
Roads reserve	164,020	303,554	0	467,573	164,020	300,000	0	464,020	160,395	3,625	0	164,020
Caravan park reserve	309,195	6,699	0	315,894	309,195	0	0	309,195	300,436	8,759	0	309,195
Rates future claims reserve	46,442	1,006	0	47,448	203,607	0	0	203,607	43,916	2,526	0	46,442
Bitumen resealing reserve	203,607	174,424	0	378,030	46,442	170,012	0	216,454	199,055	4,553	0	203,608
Niagara Dam reserve	123,062	162,666	0	285,728	123,062	160,000	(10,000)	273,062	119,577	3,484	0	123,061
Waterpark reserve	111,011	2,405	0	113,416	111,011	0	0	111,011	107,867	3,143	0	111,010
	2,666,393	1,639,011	0	4,305,404	2,666,395	1,581,238	(222,235)	4,025,398	2,590,905	70,014	0	2,666,392

All of the reserve accounts are supported by money held in financial institutions

SHIRE OF MENZIES For the Period ended 31 May 2017

7. RESERVES - CASH BACKED

In accordance with council resolutions in relation to each reserve account, the purpose for which the reserves are set aside and their anticipated date of use are as follows:

Anticipat	
ed date	

Name of Reseve of use Purpose of the reserve

Leave reserve Perpetual To be used to fund annual and long service leave requirements.

Plant reserve Perpetual To be used for the purchase of major plant.

Building reserve Perpetual To be used for the acquisition of future buildings and renovation of existing buildings.

TV reserve Perpetual To be used to fund upgrades to the rebroadcasting equipment.

Main street reserve Perpetual To be used to fund major road works.

Staff amendities reserve Perpetual Established for the beautification of the main street.

Roads reserve Perpetual Established for the purpose of providing staff housing and amenitities.

Caravan park reserve Perpetual Established for the purpose of providing of upgrading the caravan park.

Rates future claims reserve Perpetual Established for future rates claims.

Bitumen resealing reserve Perpetual Established to fund future resealing of roads.

Niagara Dam reserve Perpetual Established for ongoing upgrade of Niagara Dam valve workings and other maintenance.

Waterpark reserve Perpetual Established to provide a waterpark.

8. TRUST FUNDS

Funds held at balance date over which the District has no control and which are not included in the financial statements are as follows:

Detail 	Balance 1-Jul-16 \$	Amounts Received \$	Amounts Paid (\$)	Balance 31-May-17 \$	
Unidentified Deposits Housing Bonds	0 1,500	0		0 1,500 0 0 0	
	1,500			1,500	



This report varies from Note 4 - Acquisition of Assets in the Monthly Financial Statements as it includes - Transfers to and From Reserves - Disposal of Assets

General Purpose Funding

Other General Purpose Funding

	Current Budget	YTD Actual
Operating Expense		
03250 Transfer of Interest to Reserves	-	(57,773)
		(57,773)
Subtotal - Cost of Other General Purpose Fund		(57,773)
Subtotal - Cost of General Purpose Funding		(57,773)

Governance

Governance - General

	Current Budget	YTD Actual
Operating Expense		
04265 Furniture and Equipment (Capital)	(45,000)	-
	(45,000)	
Subtotal - Cost of Governance - General	(45,000)	
Subtotal - Cost of Governance	(45,000)	

Law, Order & Public Safety

Animal Control

		Current Budget	YTD Actual
Operati	ng Expense		
05501	New Pound	-	(1,312)
05566	Other Infrastructure	(10,000)	-
		(10,000)	(1,312)
Allocati	on		
05501	New Pound	-	(697)
		-	(697)
Subtotal - Cost of Animal Control		(10,000)	(2,009)
Subtotal	- Cost of Law, Order & Public Safety	(10,000)	(2,009)

Education & Welfare

Other Welfare

		Current Budget	YTD Actual
Operati	ng Expense		
08650	Construction/Purchase of New Youth Centre	-	-
08662	Youth Services Building	(406,000)	-
		(406,000)	
Subtotal	- Cost of Other Welfare	(406,000)	
Subtotal	- Cost of Education & Welfare	(406,000)	

Housing

Staff Housing

		Current Budget	YTD Actual
Operati	ng Expense		
09155	Transfer to Building Reserve	(70,000)	(451,226)
09162	Buildings (Capital)	(115,000)	-
09193	Installation Landscaping New Houses	(12,000)	-
09199	Water Tanks for 4 staff houses	(5,000)	-
		(202,000)	(451,226)
Subtotal	- Cost of Staff Housing	(202,000)	(451,226)

Housing

Other Housing

	Current Budget	YTD Actual
Operating Expense		
09262 Buildings (Capital) - Other Housing	(12,000)	-
	(12,000)	
Subtotal - Cost of Other Housing	(12,000)	<u> </u>
Subtotal - Cost of Housing	(214,000)	(451,226)

Community Amenities

Sanitation - Household Refuse

		Current Budget	YTD Actual
Operatii	ng Expense		
10150	Proceeds on Disposal of Assets - Sanitation	-	-
Subtotal	- Cost of Sanitation - Household Refus		

Community Amenities

Sanitation - Other

	Current Budget	YTD Actual
Operating Expense		
10205 Waste Refuse Site Renewal Project	(65,000)	-
	(65,000)	
Subtotal - Cost of Sanitation - Other	(65,000)	<u> </u>
Subtotal - Cost of Community Amenities	(65,000)	

Recreation & Culture

Public Halls & Civic Centres

		Current Budget	YTD Actual
Operatir	ng Expense		
11150	Construction Project Public Toilets	(80,000)	-
11151	Capital Works - Shire Town Hall	(63,000)	-
		(143,000)	
Subtotal	- Cost of Public Halls & Civic Centres	(143,000)	

Recreation & Culture

Swimming Areas And Beaches

		Current Budget	YTD Actual
Operation	ng Expense		
11270	Transfer from Water Park Reserve	20,000	-
		20,000	
Subtotal	- Cost of Swimming Areas And Beach	20,000	

Recreation & Culture

Other Recreation & Sport

Current Budget	YTD Actual
-	-
(120,000)	-
(120,000)	
(120,000)	
	(120,000) (120,000)

Recreation & Culture

Other Culture

		Current Budget	YTD Actual
Operatii	ng Expense		
11650	Upgrade of Old Church Menzies	-	-
11651	Stone Restoration & Repairs Historic Buildings	-	-
11652	Minor building renewals	(10,000)	-
		(10,000)	
Subtotal	- Cost of Other Culture	(10,000)	<u>-</u>
Subtotal	- Cost of Recreation & Culture	(253,000)	-

Transport

Streets, Roads, Bridges & Depot Construction

		Current Budget	YTD Actual
Operation	ng Revenue		
12104	Roads to Recovery Construction (Jobs)	850,685	286,269
12105	Blackspot funding Construction (Jobs)	9,500	-
12106	Road Construction Muni (Jobs)	104,700	-
12109	Road Construction RRG (Jobs)	449,990	-
12232	Grant - RRG	-	-
		1,414,875	286,269
Operation	ng Expense		
12101	Road Construction CRSF (Jobs)	-	(1,239)
12104	Roads to Recovery Construction (Jobs)	(900,685)	(272,685)
12105	Blackspot funding Construction (Jobs)	(46,614)	(39,171)
12106	Road Construction Muni (Jobs)	(541,302)	(52,048)
12108	Footpath Construction (Jobs)	(25,000)	(320)
12109	Road Construction RRG (Jobs)	(766,648)	(5,255)
12110	Shire House - Crossover Construction	-	-
12112	Bicycle Path Construction	-	-
12120	Depot Extension -Asset Upgrade	(50,000)	(24,491)
12140	Bores to Support Road Works (Jobs)	(50,000)	-
12145	WANDRRA Funded Road Works (Jobs)	-	(42,145)
12150	Transfer to Road Reserve	-	(300,000)
12152	Transfer to Bitumen Reserve	(170,012)	(170,012)
		(2,550,261)	(907,367)
Allocati	on		
12104	Roads to Recovery Construction (Jobs)	-	(6,073)
12106	Road Construction Muni (Jobs)	-	(8,323)
12108	Footpath Construction (Jobs)	-	(560)
12109	Road Construction RRG (Jobs)	-	(1,117)
12145	WANDRRA Funded Road Works (Jobs)	-	(1,689)
			(17,762)
Subtotal	- Cost of Streets, Roads, Bridges & De	(1,135,386)	(638,860)

Transport

Plant & Equipement Purchases

		Current Budget	YTD Actual
Operatir	ng Revenue		
12351	Proceeds on Disposal of Assets - Road Plant	6,008	-
		6,008	
Operatir	ng Expense		
12310	Minor Plant Purchases	(10,000)	-
12313	Purchase Rubbish Truck	(147,235)	-
12325	Minor Plant & Equipment (not capitalised) (Job	-	(1,780)
12345	Purchase Light Vehicles	(125,000)	(37,811)
12346	Purchase of Heavy Vehicles	-	(134,398)
12350	Transfer to Plant Reserve	-	(500,000)
12351	Proceeds on Disposal of Assets - Road Plant	(35,221)	16,364
		(317,456)	(657,625)
Subtotal	- Cost of Plant & Equipement Purchas	(311,448)	(657,625)
Subtotal	- Cost of Transport	(1,446,834)	(1,296,485)

Economic Services

Tourism & Area Promotion

		Current Budget	YTD Actual
Operatii	ng Expense		
13265	Transfer to Niagara Dam Reserve	(60,000)	(160,000)
13266	Tourism Capital Jobs	(195,000)	(24,658)
13270	Tourism Signage & events Board	(15,000)	-
13280	Town Street Trees Planting & Care Program	(65,000)	(315)
		(335,000)	(184,973)
Allocati	on		
13266	Tourism Capital Jobs	-	(19,331)
		-	(19,331)
Subtotal	- Cost of Tourism & Area Promotion	(335,000)	(204,304)
Subtotal	- Cost of Economic Services	(335,000)	(204,304)

Other Property & Services

Administration

		Current Budget	YTD Actual
Operation	ng Revenue		
14580	Proceeds on Disposal of Assets - Administratio	1,008	-
		1,008	
Operation	ng Expense		
14576	Electrical Upgrades to Admin	(52,000)	-
14595	Purchase of Furniture and Equipment (not capi	-	(13,186)
		(52,000)	(13,186)
Subtotal	- Cost of Administration	(50,992)	(13,186)

Other Property & Services

Unclassified

		Current Budget	YTD Actual
Operatii	ng Expense		
14710	Purchase of land lots for town development	-	-
		-	-
Subtotal	- Cost of Unclassified	-	
Subtotal	- Cost of Other Property & Services	(50,992)	(13,186)
Balance	to Capital Schedule	(2,825,826)	(2,024,983)



Budget variances between this report and the Statement of Comprehensive Income by Program in the Monthly Financials are due to adjustments made for the allocation of Administration and Overheads.

General Purpose Funding	Current Budget	YTD Actual
Other General Purpose Funding Operating Revenue		
Operating Grants, Subsidies And Contributions Fees & Charges	2,597,017	2,775,161 1,710
Interest Earnings Other Revenue	125,000	119,803
Subtotal Operating Revenue	2,722,017	2,896,674
Operating Expense		
Materials & Contracts	(4,000)	-
Subtotal Operating Expense	(4,000)	-
TOTAL Other General Purpose Funding	2,718,017	2,896,674
Rate Revenue Operating Revenue		
Rates	2,635,869	2,859,020
Fees & Charges Interest Earnings	5,544 77,530	5,940 92,328
Other Revenue	77,539 -	180
Subtotal Operating Revenue	2,718,952	2,957,468
Operating Expense		
Employee Costs	(90,985)	-
Materials & Contracts	(27,048)	59,549
Other Expenditure Reallocation Codes Expenditure	(2,879,732)	(959) (80,879)
Reallocation Codes Income	2,716,413	(00,070)
Subtotal Operating Expense	(281,352)	(22,289)
TOTAL Rate Revenue	2,437,600	2,935,179
Total - Cost of General Purpose Funding	5,155,617	5,831,854

Governance	Current Budget	YTD Actual
Governance - General Operating Expense		
Employee Costs Materials & Contracts Insurance Expenses Other Expenditure	(264,374) (109,600) (18,789)	- (271,683) - (4,793)
Subtotal Operating Expense	(392,763)	(276,477)
TOTAL Governance - General	(392,763)	(276,477)
Members Of Council Operating Revenue		
Operating Grants, Subsidies And Contributions Other Revenue	- 16,959	91 -
Subtotal Operating Revenue	16,959	91
Operating Expense		
Employee Costs Materials & Contracts Other Expenditure Reallocation Codes Expenditure	(43,000) (166,000) (408,301)	(624) (119,409) (45,848) (40,252)
Subtotal Operating Expense	(617,301)	(206,134)
TOTAL Members Of Council	(600,342)	(206,043)
otal - Cost of Governance	(993,105)	(482,519)

Law, Order & Public Safety	Current Budget	YTD Actual
Other Law, Order & Public Safety Operating Expense		
Employee Costs Materials & Contracts	(3,287) (4,000)	(1,806) (355)
Utilities Reallocation Codes Expenditure	(200) (19,308)	(69) (4,125)
Subtotal Operating Expense	(26,794)	(6,354)
TOTAL Other Law, Order & Public Safety	(26,794)	(6,354)
Animal Control Operating Revenue		
Fees & Charges	200	168
Subtotal Operating Revenue	200	168
Operating Expense		
Employee Costs Materials & Contracts Depreciation On Non-Current Assets Reallocation Codes Expenditure	(807) (56,000) (252) (2,736)	(17,097) (482)
Subtotal Operating Expense	(59,796)	(17,579)
TOTAL Animal Control	(59,596)	(17,412)
Fire Prevention Operating Revenue		
Operating Grants, Subsidies And Contributions	17,890	5,768
Subtotal Operating Revenue	17,890	5,768
Operating Expense	,	
Employee Costs Materials & Contracts Utilities Depreciation On Non-Current Assets Insurance Expenses Reallocation Codes Expenditure	(332) (34,750) (200) (48,590) (3,129) (9,291)	(496) (1,970) (145) (2,792) (2,936) (14,637)
Subtotal Operating Expense	(96,292)	(22,976)
TOTAL Fire Prevention	(78,402)	(17,208)
Total - Cost of Law, Order & Public Safety	(164,791)	(40,974)

Health	Current Budget	YTD Actual
Other Health Operating Expense		
Employee Costs Materials & Contracts Other Expenditure Reallocation Codes Expenditure	(84,000) - (12,249)	(106) (32,702) (541) (1,541)
Subtotal Operating Expense	(96,249)	(34,891)
TOTAL Other Health	(96,249)	(34,891)
Preventative Services - Pest Control Operating Expense		
Other Expenditure	-	(1,300)
Other Expenditure Subtotal Operating Expense	-	(1,300) (1,300)
	- - -	

Education & Welfare	Current Budget	YTD Actual
Other Education Operating Expense		
Materials & Contracts Other Expenditure	(11,500) -	(517) (16,55 <u>9</u>)
Subtotal Operating Expense	(11,500)	(17,075)
TOTAL Other Education	(11,500)	(17,075)
Total - Cost of Education & Welfare	(11,500)	(17,075)

Housing	Current Budget	YTD Actual
Other Housing Operating Revenue		
Fees & Charges	44,000	44,564
Subtotal Operating Revenue	44,000	44,564
Operating Expense		
Employee Costs Materials & Contracts Utilities Depreciation On Non-Current Assets Insurance Expenses Reallocation Codes Expenditure Subtotal Operating Expense	(10,797) (75,000) (3,500) - - (36,602) (125,899)	(5,536) (11,869) (1,429) (77,620) (3,035) (9,478) (108,968)
TOTAL Other Housing	(81,899)	(64,403)
Staff Housing Operating Revenue		
Fees & Charges	13,000	13,400
Subtotal Operating Revenue	13,000	13,400
Operating Expense		
Employee Costs Materials & Contracts Utilities Depreciation On Non-Current Assets Insurance Expenses Reallocation Codes Expenditure	(15,974) (105,000) (13,000) (99,004) - 120,974	(10,582) (24,927) (5,753) (33,685) (6,112) 33,974
Subtotal Operating Expense	(112,004)	(47,085)
TOTAL Staff Housing	(99,004)	(33,685)
Total - Cost of Housing	(180,903)	(98,089)

Community Amenities	Current Budget	YTD Actual
Other Community Amenities Operating Expense		
Employee Costs Materials & Contracts Depreciation On Non-Current Assets Insurance Expenses	(7,862) (34,508) - -	(9,542) (1,905) (2,375) (233)
Reallocation Codes Expenditure Subtotal Operating Expense	(26,652)	(21,248) (35,303)
	(69,022)	(33,303)
TOTAL Other Community Amenities	(69,022)	(35,303)
Town Planning & Regional Development Operating Expense		
Employee Costs Materials & Contracts Reallocation Codes Expenditure	(1,500) -	(45) (743) (78)
Subtotal Operating Expense	(1,500)	(866)
TOTAL Town Planning & Regional Development	(1,500)	(866)
Protection Of Environment Operating Revenue		
Other Revenue	740	(740)
Subtotal Operating Revenue	740	(740)
Operating Expense		
Materials & Contracts	(1,000)	-
Subtotal Operating Expense	(1,000)	-
TOTAL Protection Of Environment	(260)	(740)
Sewerage Operating Expense		
Materials & Contracts	<u>-</u>	(590)
Subtotal Operating Expense	-	(590)
TOTAL Sewerage	-	(590)
Sanitation - Other Operating Expense		
Employee Costs Materials & Contracts Other Expenditure	(7,994) (31,000) (1,788)	(4,073) (288)

Community Amenities	Current Budget	YTD Actual
Sanitation - Other Operating Expense		
Reallocation Codes Expenditure	(27,099)	4,073
Subtotal Operating Expense	(67,881)	(288)
TOTAL Sanitation - Other	(67,881)	(288)
Sanitation - Household Refuse Operating Revenue		
Profit On Asset Disposal Fees & Charges	- 6,480	791 8,095
Subtotal Operating Revenue	6,480	8,885
Operating Expense		
Employee Costs Materials & Contracts Depreciation On Non-Current Assets Insurance Expenses Reallocation Codes Expenditure Reallocation Codes Income	(20,500) (5,000) (6,059) - (75,975) 6,480	(16,240) (11,127) (5,068) (159) (43,257)
Subtotal Operating Expense	(101,054)	(75,850)
TOTAL Sanitation - Household Refuse	(94,574)	(66,964)
Total - Cost of Community Amenities	(233,236)	(104,751)

Recreation & Culture	Current Budget	YTD Actual
War Memorial		
Operating Expense		
Employee Costs	(441)	-
Materials & Contracts Utilities	(5,500)	-
Reallocation Codes Expenditure	(200) (1,495)	-
Subtotal Operating Expense	(7,636)	-
TOTAL War Memorial	(7,636)	
Other Culture		
Operating Expense		
Employee Costs	-	(565)
Materials & Contracts	(57,500)	(4,201)
Utilities	(550)	(60)
Reallocation Codes Expenditure	-	(440)
Subtotal Operating Expense	(58,050)	(5,266)
TOTAL Other Culture	(58,050)	(5,266)
Libraries Operating Expense		
Materials & Contracts Reallocation Codes Expenditure	(6,000) (8,166)	(1,673) (783)
Subtotal Operating Expense	•	
	(14,166)	(2,456)
TOTAL Libraries	(14,166)	(2,456)
Television And Rebroadcasting Operating Expense		
Materials & Contracts	(12,829)	(255)
Depreciation On Non-Current Assets	(7,776)	
Subtotal Operating Expense	(20,606)	(255)
TOTAL Television And Rebroadcasting	(20,606)	(255)
Other Recreation & Sport Operating Revenue		
Operating Grants, Subsidies And Contributions	10,000	-
Subtotal Operating Revenue	10,000	
Operating Expense		
Employee Costs	(44,091)	(39,813)

Recreation & Culture	Current Budget	YTD Actual
Other Recreation & Sport Operating Expense		
Materials & Contracts	(205,254)	540
Utilities	(6,100)	(4,211)
Depreciation On Non-Current Assets	(11,884)	(16,728)
Insurance Expenses Reallocation Codes Expenditure	- (149,476)	(1,654) (97,747)
Subtotal Operating Expense	(416,805)	(159,612)
	(410,000)	(100,012)
TOTAL Other Recreation & Sport	(406,805)	(159,612)
Swimming Areas And Beaches Operating Expense		
Employee Costs	_	(4,474)
Materials & Contracts	-	(18,399)
Reallocation Codes Expenditure	-	(7,905)
Subtotal Operating Expense	-	(30,778)
TOTAL Swimming Areas And Beaches	-	(30,778)
Public Halls & Civic Centres Operating Revenue		
Fees & Charges	550	272
Subtotal Operating Revenue	550	272
Operating Expense		
Employee Costs	(212)	-
Materials & Contracts	(12,695)	(11,786)
Depreciation On Non-Current Assets	· -	(4,601)
Reallocation Codes Expenditure	(719)	
Subtotal Operating Expense	(13,626)	(16,388)
TOTAL Public Halls & Civic Centres	(13,076)	(16,116)
Total - Cost of Recreation & Culture	(520,339)	(214,483)

Transport	Current Budget	YTD Actual
Aerodromes Operating Expense		
Employee Costs	(2,924)	(2,001)
Materials & Contracts	(40,000)	(5,971)
Reallocation Codes Expenditure Subtotal Operating Expense	(9,913)	(1,407)
Subtotal Operating Expense	(52,837)	(9,379)
TOTAL Aerodromes	(52,837)	(9,379)
Streets, Roads, & Bridges Maintenance Operating Revenue		
Operating Grants, Subsidies And Contributions	161,700	-
Other Revenue	-	67
Non-Operating Grants, Subsidies And Contributions	-	335,895
Subtotal Operating Revenue	161,700	335,961
Operating Expense		
Employee Costs	(200,228)	(174,789)
Materials & Contracts Utilities	(675,931)	(94,596)
Depreciation On Non-Current Assets	(7,000) (1,806,081)	(7,379) (1,275,504)
Reallocation Codes Expenditure	(895,172)	(654,477)
Subtotal Operating Expense	(3,584,413)	(2,206,745)
TOTAL Streets, Roads, & Bridges Maintenance	(3,422,713)	(1,870,784)
Streets, Roads, Bridges & Depot Construction Operating Revenue		
Non-Operating Grants, Subsidies And Contributions	-	
Subtotal Operating Revenue	-	-
TOTAL Streets, Roads, Bridges & Depot Construction	-	-
Fotal - Cost of Transport	(3,475,550)	(1,880,163)
	(-,,	(,,,,,,,,,,,,,,,,,,,,,,,,,,,,,,,,,,,,,,

Economic Services	Current Budget	YTD Actual
Caravan Park Operating Revenue		
Fees & Charges	52,500	54,600
Other Revenue	-	2,070
Subtotal Operating Revenue	52,500	56,669
Operating Expense		
Employee Costs	(38,910)	(27,842)
Materials & Contracts	(12,900)	(90,773)
Utilities	(35,000)	(4,668)
Insurance Expenses	-	(3,089)
Reallocation Codes Expenditure	(131,904)	(14,761)
Subtotal Operating Expense	(218,714)	(141,133)
TOTAL Caravan Park	(166,214)	(84,463)
Crc Operating Revenue		
Operating Grants, Subsidies And Contributions Other Revenue	80,000	80,000 55
Subtotal Operating Revenue	80,000	80,055
Operating Expense		
Employee Costs	(75,650)	(54,865)
Materials & Contracts	(3,700)	(25,042)
Utilities	(650)	(2,063)
Insurance Expenses	-	(1,704)
Other Expenditure	-	(2,000)
Reallocation Codes Expenditure	-	17,622
Subtotal Operating Expense	(80,000)	(68,052)
TOTAL Crc	-	12,002
Other Economic Services Operating Revenue		
Fees & Charges	900	433
Non-Operating Grants, Subsidies And Contributions	-	22,727
Subtotal Operating Revenue	900	23,160
Operating Expense		
Employee Costs	-	(691)
Materials & Contracts		(24,697)
materiale a contracto	-	(, /
Utilities	- -	(89)
Utilities Depreciation On Non-Current Assets	- - -	(89) (6,116)
Utilities	- - -	(89)

Economic Services	Current Budget	YTD Actual
Other Economic Services		
Subtotal Operating Expense	-	(34,206
TOTAL Other Economic Services	900	(11,046
Plant Nursery Operating Expense		
Materials & Contracts	(5,000)	(479
Subtotal Operating Expense	(5,000)	(479
TOTAL Plant Nursery	(5,000)	(479
Tjuntjuntjara Operating Expense		
Materials & Contracts Other Expenditure Capital Purchases (Capitalised Items Only)	(119,500) (40,000)	(63,528) (43,534)
Reallocation Codes Expenditure	(85,163)	(7,832)
Subtotal Operating Expense	(244,663)	(114,894)
TOTAL Tjuntjuntjara	(244,663)	(114,894
Building Control Operating Revenue		
Fees & Charges	1,500	492
Subtotal Operating Revenue	1,500	492
Operating Expense		
Materials & Contracts Reallocation Codes Expenditure	(11,613) (40,830)	(11,088 <u>)</u> (3,916 <u>)</u>
Subtotal Operating Expense	(52,443)	(15,004)
TOTAL Building Control	(50,943)	(14,511)
Tourism & Area Promotion Operating Revenue		
Operating Grants, Subsidies And Contributions Fees & Charges Other Revenue	- - 26 604	917 25,342 10,090
Subtotal Operating Revenue	26,601 26,601	36,350
Operating Expense	-,	,
Employee Costs	(58,914)	(41,310)

Current Budget	YTD Actual
(371,923) (5,550) (78,398) - - (377,894)	(100,812) (328) (114,841) (8,441) (63,225) (58,291)
(892,679)	(387,249)
(866,077)	(350,899)
(5,000)	(2,760)
(5,000)	(2,760)
(5,000)	(2,760)
(1,336,997)	(567,051)
	(371,923) (5,550) (78,398) - - (377,894) (892,679) (866,077)

Other Property & Services	Current Budget	YTD Actual
Town Planning Schemes Operating Expense		
Materials & Contracts	(10,000)	-
Subtotal Operating Expense	(10,000)	-
TOTAL Town Planning Schemes	(10,000)	-
Unclassified Operating Revenue		
Other Revenue	-	3,996
Subtotal Operating Revenue	-	3,996
Operating Expense		
Materials & Contracts Other Expenditure	(13,620)	- 18,901
Subtotal Operating Expense	(13,620)	18,901
TOTAL Unclassified	(13,620)	22,897
Salaries & Wages Operating Expense Employee Costs	-	846
Subtotal Operating Expense	-	846
TOTAL Salaries & Wages	-	846
Administration Operating Revenue		
Operating Grants, Subsidies And Contributions Fees & Charges Other Revenue Non-Operating Grants, Subsidies And Contributions	- - 140,772 139,762	126 (606) 7,216
Subtotal Operating Revenue	280,534	6,736
Operating Expense		
Employee Costs Materials & Contracts Utilities Depreciation On Non-Current Assets Insurance Expenses Other Expenditure Reallocation Codes Expenditure	(554,243) (661,545) (30,000) (105,462) (135,926) - 1,346,403	(649,758) (538,905) (8,835) (90,816) (67,978) (18,416) 638,374
Subtotal Operating Expense	(140,772)	(736,333)

Current Budget	YTD Actual
139,762	(729,597)
-	44,030
-	44,030
(97,915)	(62,094)
(434,000)	(155,063)
(364,527)	(214,813)
- 459 675	(14,989) 416,869
·	(30,089)
(401,100)	(00,000)
(437,768)	13,941
-	5,442
-	5,442
(313,270)	(264,040)
(123,500)	(315,224)
• • • • • • • • • • • • • • • • • • • •	(363)
(4,887)	(44.005)
- (56)	(14,985)
` ,	855,800
	261,188
·	
122,990	266,630
500	2,499
500	2,499
(4,564)	(2,164)
	(1,388)
(15,471)	(5,441)
(20,035)	(8,993)
	139,762 - (97,915) (434,000) (364,527) - 458,675 (437,768) (437,768) (437,768) (123,500) (500) (4,887) - (56) 565,203 122,990 122,990 500 500 (4,564) - (15,471)

Other Property & Services	Current Budget	YTD Actual
TOTAL Private Works	(19,535)	(6,495)
Total - Cost of Other Property & Services	(218,170)	(431,778)
TOTAL - Balance to Programme Schedule	·	1,958,779

MONTHLY FINANCIAL REPORT

For the Period ended 31 May 2017



Graph - Sub Program

General Purpose Funding

- General Purpose Funding
- Rate Income

Governance

- Governance General
- Members of Council

Law Order and Public Safety

- Other Law Order and Public Safety
- Animal Control
- Fire Protection

Health

- Other Health
- **Education and Welfare**
- Other Education

Housing

- Other Housing
- Staff Housing

Community Amenities

- Other Community Amenities
- Town Planning and Regional Development
- Protection of the Environment
- Santiation Other
- Sanitation Household Refuse

Recreation and Culture

- 'War Memorial
- Other Culture
- Library
- Television and Rebroadcasting
- Public Halls and Civic Centres

Transport

- Aerodromes
- Streets Roads and Bridges Maintenance

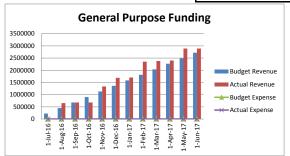
Economic Services

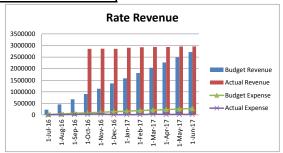
- Caravan Park
- Community Reseouce Centre
- Other Economic Services
- Plant Nursery
- Tjuntjuntjara
- Building Control
- Tourism and Area Promotion
- Rural Services

Other Property and Services

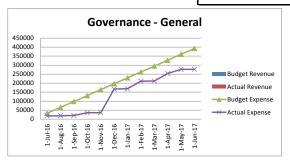
- Town Planning Schemes
- Unclassified
- Salaries and Wages
- Administration
- Plant Operating Costs
- Public Works Overheads
- Private Works

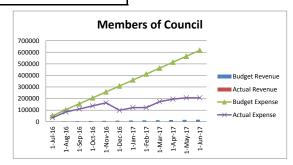
General Purpose Funding





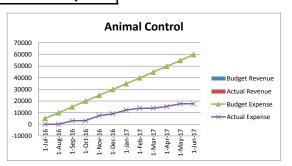
Governance

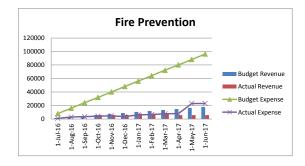


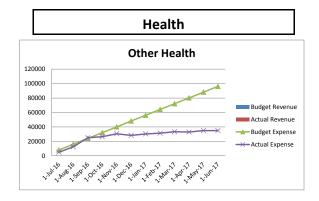


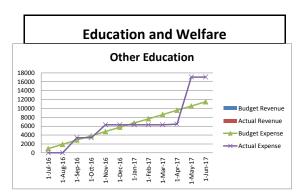
Law Order and Public Safety









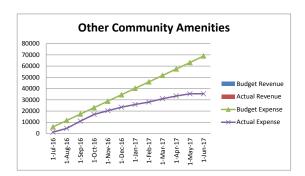


Housing

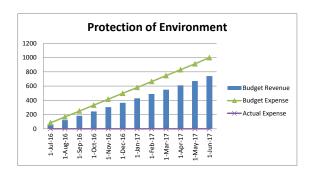


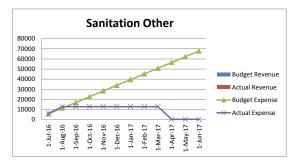


Community Amenities



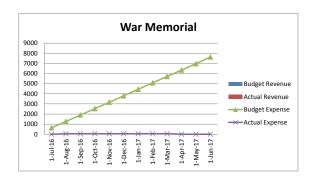


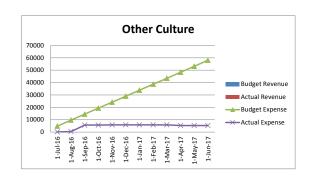


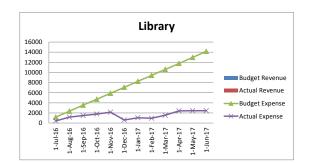


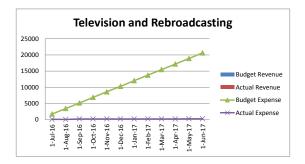


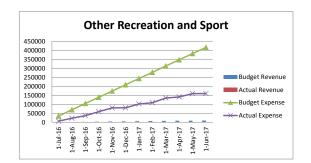
Recreation and Culture

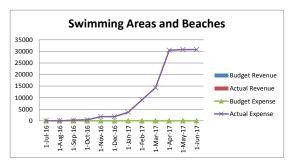


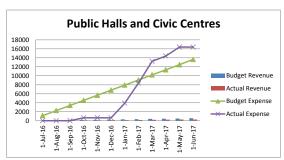




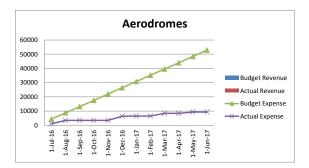






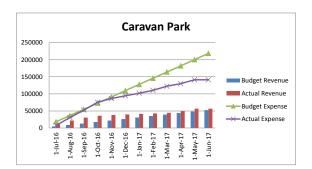


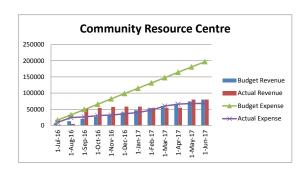
Transport

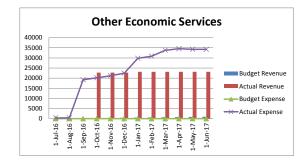


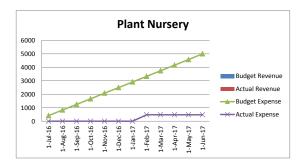


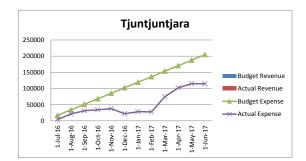
Economic Services

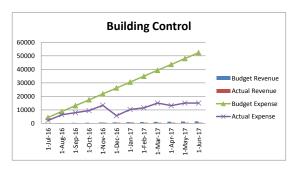




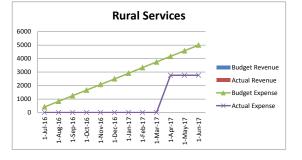






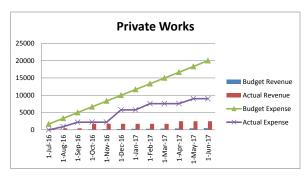






Other Property and Services





12.2.2 Monthly Listing of Payments for the Month of May 2017

LOCATION: N/A

APPLICANT: N/A

FILE REF: EDM017

DISCLOSURE OF INTEREST: The Author has no interest to disclose

DATE: 14 June 2017

AUTHOR: Jeanette Taylor, Manager Finance and Administration

ATTACHMENT: 12.2.2.1 Payment Listings for May 2017

OFFICER RECOMMENDATION:

That Council receive the list of payments for the month of May 2017 totalling \$306,928.69 being:

- 1) Municipal cheques 10464 and 10465 totalling \$261.62
- 2) Electronic Fund Transfer EFT2102 EFT2134 and EFT 2136 EFT 2173 payments in the Municipal Fund totalling \$254,633.20. EFT 2135 was incorrectly drawn, therefore cancelled.
- 3) Direct Debit payments from the Municipal Fund totalling \$52,033.87.
- 4) Credit card payments for the statement period 29 March 2017 to 28 April 2017 (included in direct debits) totalling \$7,402.18.

VOTING REQUIREMENTS: Simple Majority

IN BRIEF:

The list of payments made for the month of May 2017 to be received by Council.

RELEVANT TO STRATEGIC PLAN:

Active civic leadership achieved

 Regularly review plans with community consultation on significant decisions affecting the shire.

STATUTORY AUTHORITY:

Local Government (Financial Management) Regulations 1996 Section 13.

POLICY IMPLICATIONS:

Policy 4.7 – Creditors – Preparation for Payment

FINANCIAL IMPLICATIONS: Nil

RISK ASSESSMENTS:

OP7 Accounts payable amounts and disbursements are either inaccurately recorded or not recorded at all.

BACKGROUND:

Under the Local Government (Financial Management) Regulation 13 the local government is required to prepare a list of payments including:

- a) The payee's name; and
- b) The amount of the payment; and
- c) The date of the payment; and
- d) Sufficient information to identify the transaction.

The list is required to be presented to council at the next ordinary meeting and recorded in the minutes of that meeting.

COMMENT:

Payments have been made by electronic funds transfer (EFT) and direct transfer from Council's Municipal bank account and duly authorised as required by Council Policy.

Details of all payments for the month of May 2017 are attached.

After payment, the balance of creditors will be \$44,069.47.

Shire of Menzies Payments for the Month of May 2017 Cheques

Chq/EFT	Date	Name	Description	Amount
10464	04/05/2017	Attention: Dennis Fry Fireant	Rates refund for assessment A4677	\$129.02
		Resources Pty Ltd	E30/00437 MINING TENEMENT	
10465	19/05/2017	CASHSOM	Cash Reimburse petty cash	\$132.60
				\$261.62

Cheques	\$261.62
EFT	\$254,633.20
Direct Debit	\$52,033.87
Total Payments	\$306,928.69
Credit Card Payments (included in	
Direct Debit)	\$7,402.18

Shire of Menzies Payments for the Month of May 2017

Chq/EFT	Date	Name	Description	Amount
EFT2102	04/05/2017	Hannans Hotel	Accommodation 27/02/2017-10/03/2017 9 nights @\$117 a night meals included	\$936.00
EFT2103	04/05/2017	Goldfields Valuation Services	Valuation rental assessment - Walsh Street Property	\$770.00
EFT2104		Domeshelter Australia	Dome Shelter 6m by 6.5m	\$5,412.00
EFT2105	04/05/2017	In Bloom Kalgoorlie Floral Design & Gifts	Floral wreath for Anzac Day	\$80.00
EFT2106	04/05/2017	Snake R & R Training	Snake handling course	\$3,793.50
EFT2107		Royal Flying Doctor Service - Kalgoorlie	Donation of monies collected from morning tea coffee	\$126.00
EFT2108		Eliza Plum Locally Handcrafted Soaps	Soap for resale at Visitor Centre	\$144.00
EFT2109	04/05/2017	Wayne Frank Marriott	Rates refund for assessment A5247 E31/01115 MINING TENEMENT	\$102.08
EFT2110		Australian Taxation Office	PAYG Activity Statement April 2017	\$24,955.00
EFT2111	04/05/2017		Back pay of Councillor fees July 2016-April 2017	\$3,530.80
EFT2112		Beacon Minerals Pty Ltd	Rates refund for assessment A4318 M77/01254 MINING TENEMENT	\$708.59
EFT2113		Toll Ipec Pty Ltd	Freight	\$86.04
EFT2114		David Gray & Co Pty Ltd	Thermol fogging mozzie 20 ltr	\$3,309.86
EFT2115		Jillian Dwyer	Back pay of Councillor fees July 2016-April 2017	\$8,524.09
EFT2116		Everett Butchers	Breakfast ingredients	\$410.04 \$816.76
EFT2117 EFT2118	1. 1.	Goldfields Locksmiths Debbie Hansen	Investigate and repair lock on reception door (NorthFacing) Back pay of Councillor fees July 2016-April 2017	\$33.30
EFT2119		Menzies Hotel	Accomodation for R & R Snake Training -Bob Cooper	\$739.05
EFT2120		Tucker, Ian Cr	Back pay of Councillor fees July 2016-April 2017	\$33.30
EFT2121		Jamie Mazza	Back pay of Councillor fees July 2016-April 2017	\$33.30
EFT2122		JR & A Hersey	3 Brass tap kits	\$311.30
EFT2123	04/05/2017	•	Service Fee - Cadastral Data, Rectified Aerial Imagery, Road Centreline data	\$805.20
EFT2124	04/05/2017	Justin Lee	Back pay of Councillor fees July 2016-April 2017	\$33.30
EFT2125		Keith Mader	Travel April 2017 Meeting	\$146.70
EFT2126		Shire of Menzies Social Club	Payroll deductions	\$140.00
EFT2127	19/05/2017	Western Diagnostic	Drug and Alcohol test for employee	\$70.07
EFT2128	19/05/2017	Goldfields Valuation Services	Valuation rental assessment - Old Post Office Hall, Old Tea rooms and Butcher Shop	\$550.00
EFT2129	19/05/2017	Tenderlink	E-Tendering Tender 3-2017	\$165.00
EFT2130	19/05/2017	Mining Rehabilitation Service (wa) Pty Ltd	Maintenance grade flood damage on Yarri Rd	\$41,866.00
EFT2131	19/05/2017	Moki International Pty Ltd	Moki products for stock - post office	\$379.81
EFT2132	19/05/2017	Narrogin Sands	2 Grids	\$23,956.00
EFT2133	19/05/2017	Stratco	2 Frontier in ground double shelters	\$2,965.80
EFT2134		Ties N Cuffs	100 Gold based hat pins with enamel (refer quote) 7052	\$511.50
EFT2136		Air Liquide WA Pty Ltd	Argon Gas 1 gm	\$495.28
EFT2137		BOC limited	Mig wire	\$54.20
EFT2138	19/05/2017	5	Timber screws	\$514.36
EFT2139		Butler Settineri	Professional Services Audit year ended 30June 2017	\$8,367.38
EFT2140		Cabcharge Australia Limited	Cab Charge April 2017	\$142.28
EFT2141	19/05/2017		Recharge cards - 2 packs x \$40 (3 per pack x \$40) Discount price \$38.40 each (\$115.20)	\$422.40
EFT2142		Central West Resources	Rates refund for assessment A4183 E30/00414 MINING TENEMENT	\$2,096.18
EFT2143		Toll Ipec Pty Ltd	Freight	\$260.66
EFT2144		Cybersecure	Back up service - April 2017	\$258.00
EFT2145		Digitalrez Australia	April 2017	\$76.94
EFT2146		Eagle Petroleum (W.A) Pty Ltd	7500 ltrs fuel to depot @1.1964	\$9,870.30
EFT2147		E & M J Rosher	10lt Oil filters hhico-32430	\$304.90
EFT2148		Evolution Mining (Mungari) Pty Ltd	Rates refund for assessment A5077 E39/01822 MINING TENEMENT	\$1,273.95
EFT2149		Forman Bros	Pump out dump pionts	\$2,638.35
EFT2150		Goldline Distributors	Napkins and ice scoops	\$105.25
EFT2151		Goldrush Tours	Menzies to Kalgoorlie Sumner/Wyman 7/4/2017	\$68.85
EFT2152	19/05/2017		Parts for seat	\$2,068.11
EFT2153		Menzies Hotel	1 45 kg Gas bottle	\$421.80
EFT2154		Hesperian Press	Books for resale at Menzies Visitors Centre - as attached	\$365.95
EFT2155 EFT2156		JR & A Hersey Kalgoorlie Precast Concrete	Chains and loadbinders 1 Concrete table and chairs	\$601.76 \$1,320.00
EFT2150		KT Cable Accessories	1 UHF radio	\$1,320.00
EFT2158	19/05/2017		Gross rental valuations chargeable Schedule NO: G2017/1	\$64.70
2. 12130	25, 05, 2017		Dated 17/12/16-07/04/2017	Ç04.70

Agenda for the Ordinary Meeting of the Shire of Menzies to be held in Council Chambers at 1pm on Friday 29 June 2017.

Shire of Menzies Payments for the Month of May 2017 FFT

EFT2159	19/05/2017 Marketforce	The West Australian - Tenders 22/4/2017 Tender 03-2017 Menzies NW Road Construct and Seal	\$1,375.08
EFT2160	19/05/2017 Shire of Menzies Social Club	Payroll deductions	\$150.00
EFT2161	19/05/2017 Mullewa Engineering Services Pty Ltd	2 Dog cages	\$913.00
EFT2162	19/05/2017 Netlogic Information Technology	Investigate remote desktop issue and setup email	\$37.50
EFT2163	19/05/2017 OCLC(uk)	Amlib Annual Maintenance	\$1,301.11
EFT2164	19/05/2017 Office National	Wedo Paket 507750 Electronic Scale 50kg - 20g increments	\$1,262.53
EFT2165	19/05/2017 Penns Cartage	Pick up pallet from Hare and Forbes	\$237.60
EFT2166	19/05/2017 Pila Nguru Aboriginal Corporation	Reimbursement for site to site expenses - 20/04/2017	\$4,140.59
EFT2167	19/05/2017 R F Young	Cones at kookynie and mark out	\$1,050.00
EFT2168	19/05/2017 Shire of Leonora	EHO Services to 27 April 2017	\$3,507.50
EFT2169	19/05/2017 Nadine Tucker	Nomination Fees Election 2015	\$80.00
EFT2170	19/05/2017 Kalgoorlie United Steel Pty Ltd	Steel order	\$3,143.80
EFT2171	19/05/2017 Vissign Australia Pty Ltd	Slide signs for welcome sign	\$3,008.28
EFT2172	19/05/2017 WesTrac Pty Ltd	Cutting edge and bolts	\$406.72
EFT2173	19/05/2017 Australasian Performing Right Assiciation	Licence fees for period 1/6/17-31/5/2018	\$70.47
Payroll	09/05/2017 Payroll	Payroll	\$3,237.23
Payroll	09/05/2017 Payroll	Payroll	\$34,705.58
Payroll	23/05/2017 Payroll	Payroll	\$37,002.29

\$254,633.20

Shire of Menzies Payments for the Month of May 2017 Direct Debit

Chq/EFT	Date	Name	Description	Amount
DD1203.1	01/05/2017	' WESTNET	CRC Computer charges April 2017	\$90.65
DD1205.1	01/05/2017	Wright Express Australia Pty Ltd	Fuel Card April 2017	\$475.03
DD1201.1	09/05/2017	Wa Local Govt Superannuation Plan	Superannuation contributions	\$4,039.01
DD1201.2	09/05/2017	Kinetic Superannuation	Superannuation contributions	\$1,138.07
DD1201.3	09/05/2017	Wa Local Govt Superannuation Plan	Payroll deductions	\$1,385.95
DD1201.4	09/05/2017	B T Finanacial Group Superannuation	Superannuation contributions	\$496.11
DD1201.5	09/05/2017	Catholic Super	Superannuation contributions	\$714.39
DD1201.6	09/05/2017	' Australian Super	Superannuation contributions	\$311.67
DD1201.7	09/05/2017	Commonwealth Essential Super	Superannuation contributions	\$180.96
DD1207.1	09/05/2017	' Telstra	3307495925 April 2017	\$159.23
DD1209.1	10/05/2017	' Telstra	1182919000 April 2017	\$611.61
DD1211.1	12/05/2017	' Telstra	3671243388 April 17	\$1,199.69
DD1213.1	12/05/2017	' Horizon Power	Caravan Park 21/2-24/4/2017	\$4,457.76
DD1216.1	15/05/2017	' Toyota Finance	Golden Quest Vehicle Lease April 2017	\$1,103.39
DD1217.1	15/05/2017	BOQ Finance	Copier charges May 2017	\$2,662.54
DD1232.1	17/05/2017	' Horizon Power	Street lighting 1/4-30/4/2017	\$604.13
DD1238.1	18/05/2017	' Horizon Power	Supply period 28/2-1/5/2017	\$5,954.61
DD1240.1	23/05/2017	' Wa Local Govt Superannuation Plan	Superannuation contributions	\$4,210.99
DD1240.2	23/05/2017	'Kinetic Superannuation	Superannuation contributions	\$1,057.69
DD1240.3	23/05/2017	' Wa Local Govt Superannuation Plan	Payroll deductions	\$1,618.83
DD1240.4	23/05/2017	B T Finanacial Group Superannuation	Superannuation contributions	\$492.47
DD1240.5	23/05/2017	' Catholic Super	Superannuation contributions	\$714.38
DD1240.6	23/05/2017	' Australian Super	Superannuation contributions	\$314.14
DD1240.7	23/05/2017	' Commonwealth Essential Super	Superannuation contributions	\$168.42
DD1243.1	24/05/2017	BOQ Finance	Copier charges May 2017	\$389.40
DD1245.1	24/05/2017	' Australia Post	Post Office May 2017	\$180.00
DD1248.1	26/05/2017	' Jillian Dwyer	May meeting 2017	\$3,364.49
DD1248.2	26/05/2017	' Ian Baird	May meeting 2017	\$1,289.67
DD1248.3	26/05/2017	' Jamie Mazza	May meeting 2017	\$875.83
DD1248.4	26/05/2017	Justin Lee	May meeting 2017	\$875.83
DD1248.5	26/05/2017	Keith Mader	May meeting 2017	\$875.83
DD1248.6	26/05/2017	Debbie Hansen	May meeting 2017	\$875.83
DD1248.7	26/05/2017	' Tucker, lan Cr	May meeting 2017	\$875.83
DD1262.1	29/05/2017	Wright Express Australia Pty Ltd	Fuel card May 2017	\$728.33
1617-11.02	04/05/2017	' NAB	Credit Card payment	\$7,402.18
1617-11.01	02/05/2017	NAB	Account fees	\$52.99
1617-11.05	30/05/2017	NAB	NAB Connect Fee	\$46.74
1617-11.06	31/05/2017	' NAB	Account fees	\$39.20

\$52,033.87

Shire of Menzies Payments for the Month of May 2017

Credit Card

Date Name	Description	Amount
29/03/2017 Everett Butchers	Council Meeting Meals March 17	\$39.82
03/04/2017 Woolworths	School Holiday Program - Drinks	\$19.60
04/04/2017 Sports Power	Baddminton Supplies	\$120.00
06/04/2017 Atlas Linen Goldfields	Drycleaning - Function	\$23.15
07/04/2017 Wesfarmers Kleenheat	Parts - Kleenheat	\$14.00
07/04/2017 Coles	School Holiday Program - Salads	\$69.50
07/04/2017 Harvey Norman	DVD Vistors Centre	\$67.95
07/04/2017 Qantas Airwasys	Meeting - Perth	\$838.99
07/04/2017 KMArt	School Holiday Programs - Games	\$173.50
07/04/2017 David McKenna	Greg Maton Meals in lieu of flowers	\$120.00
11/04/2017 JB Hi Fi	Notebook (Vistor Centre) Tablet (Caravan Park)	\$2,504.10
12/04/2017 The Aviary	Meal - Perth meeting	\$38.00
13/04/2017 Australia Post	Redirection (recovered) (CRC Sales 10/04/17)	\$73.85
18/04/2017 Bunnings	Safety Items	\$87.05
18/04/2017 Officeworks	Hard drive for mapping system	\$77.00
18/04/2017 Holiday Inn	Accommodation & meeting - Perth April	\$1,088.73
18/04/2017 Find Board Sports	Goods for resale	\$298.00
19/04/2017 Freerange Supplies	Goods for resale (flynets)	\$49.93
19/04/2017 Fix A Frame	Collections - equipment	\$86.57
20/04/2017 Freerange Supplies	Visitor Centre Sales (flynets)	\$64.90
21/04/2017 Super Cheap	Puncture Repair	\$27.99
21/04/2017 Curtain Villa	Curtain Rails - 41 Mercer St	\$408.00
21/04/2017 Wesfarmers Kleenheat	Gas Refill - 37 Reid St	\$115.70
24/04/2017 Bunnings	Reticulation Bits	\$33.63
24/04/2017 Woolworths	Anzac Day - Catering	\$11.56
24/04/2017 Rydges	GVROC Accommodation	\$441.60
24/04/2017 Woolworths	Anzac Day - Catering	\$114.08
26/04/2017 Coles	Events - Netball Food	\$16.00
27/04/2017 Woolworths	Staff Function Farewell	\$49.00
27/04/2017 Woolworths	Gift & Staff (D Shillabeer)	\$100.00
27/04/2017 Super Cheap	Puncture Repair (Trolley)	\$55.98
28/04/2017 Biggest Morning Tea	Good for sale	\$156.00
28/04/2017 Card Fee	Card Fees CEO	\$9.00
	CEO Credit Card Charges	\$7,393.18
28/04/2017 Card Fee	Card Fees MFA	\$9.00
	MFA Credit Card Charges	\$9.00
	Direct Debit	\$7,402.18

12.2.3 Write Off Penalty Interest

LOCATION: N/A

APPLICANT: N/A

DOCUMENT REF: EDM 387

DISCLOSURE OF INTEREST: The Author has no interest to disclose

DATE: 20 June 2017

AUTHOR: Carol McAllan, Rates / Debtors Officer

ATTACHMENT: 12.2.3.1 Rate Notice as at 1 July 2016

12.2.3.2 Request for reduction of interest accrued

12.2.3.3 Further request for reduction of interest

accrued.

RECOMMENDATION:

That Council approve the write off current penalty of \$332.78 interest owed on Exploration Lease E29/932 owned by CN Mining Services Pty Ltd.

VOTING REQUIREMENTS: Absolute Majority

IN BRIEF:

Penalty Interest of 11% per annum calculated daily is applied to outstanding amounts after the due date. CN Mining object to the amount of interest applied to this tenement.

RELEVANT TO STRATEGIC PLAN:

- 14.3 Active Civic Leadership
 - Regularly monitor and report on the Shire's activities, budgets, plans and performance.

STATUTORY AUTHORITY:

Local Government Act 1995 Section 6.12 – Power to defer, grant discounts, waive or write off debts.

POLICY IMPLICATIONS:

Council has no policy relating to this matter.

FINANCIAL IMPLICATIONS:

Reduction of \$332.78 from Council revenue.

RISK ASSESSMENTS:

OP18: Debtors are either not collected in a timely basis or not collected at all.

BACKGROUND:

The date of a tenement surrender is supplied to the Shire by Landgate which in turn has been informed by Department of Mines and Petroleum. When a tenement is deemed "dead", the assessment is end dated and a credit for any unused rates already paid is applied. A notice is then sent to the owner showing either a credit for unused rates or outstanding balance of any monies due.

COMMENT:

CN Mining had an issue with Department of Mines and Petroleum over the surrender date of this tenement and now object to the penalty interest applied while it was being resolved. Department of Mines and Petroleum did not change the surrender date we were supplied with. When the 2016/2017 rates were applied, the 2015/2016 rates were still outstanding. Shaun Giacomo (CN Mining) also sent an email on 23 September 2015 asking that his rates be reduced. This is attached.

The principal is not disputing the outstanding rates on this tenement, they are disputing the date of death as advised by the Valuer General to the Shire. This date differs from the date shown on their paperwork with the Department of Mines and Petroleum.



SHIRE OF MENZIES

124 Shenton Street, Menzies WA 6436 Telephone: (08) 9024 2041 Facsimile: (08) 9024 2110 PO Box 4, Menzies WA 6436 admin@menzies.wa.gov.au www.menzies.wa.gov.au ABN: 70 799 264 783 Office Hours Mon - Fri: 8.30am to 4.30pm

(Excluding Public Holidays)

Advise Council in writing of any amendments

Cn Mining Services Pty Ltd 67 FDWARD STREET NORTH SYDNEY NSW 2060

PROPERTY ADDRESS E29/00932 MINING TENEMENT

LOTS/LOCATIONS OR OTHER INFORMATION

RATE NOTICE / TAX INVOICE

NOTICE OF RATE AND VALUATION

Notice is hereby given that the undermentioned land has been rated by the Council of the above mentioned municipality as shown hereon in accordance with the Local Government Act 1995 and the Health Act 1911 as amended.

Appeal provisions are outlined on reverse side.

Rates Notice

1 JULY 2016 TO 30 JUNE 2017

CHIEF EXECUTIVE OFFICER R. Evans

ASSESSMENT NUMBER **A5092**

DUE DATE

29.11.2016

30 June 2017 FOR YEAR ENDED 15.06.2017 DATE ISSUED - UV \$0.00 VALUATION Mining Tenement **ZONING**

\$ 0.00 MINIMUM RATE LATE PAYMENT INTEREST 11.0000

PLEASE SEE OVER/ATTACHED FOR ADDITIONAL INFORMATION AND DEFAULT CONSEQUENCES

DETAILS	RATE IN \$ OR CHARGE/SERVICE	CURRENT	GST	ARREARS	TOTAL
NON-RATEABLE INTEREST	OHAROE SERVICE	\$2,402.13 \$332.78		\$2,298.08 \$205.98	\$4,700.21 \$538.76
INTERIM RATE ADJUSTMENTS WITH AN EFFECTIVE DATE OFNON-RATEABLE GST IS NIL	02.11.16	-\$1,586.06			-\$1,586.06

\$3,652.91 TOTAL AMOUNT

PAYMENT OPTIONS OPTION 1 - PAY IN FULL	INSTAL	MENT AMOUNT \$3,652.91	DUE DATE 29.11.2016	\$3,652.91
OPTION 2 - PAY BY 4 INSTALMENTS OPTION COST \$0.00	1ST INST 2ND INST 3RD INST 4TH INST TOTAL	\$0.00 \$0.00 \$0.00 \$0.00	29.11.2016	\$0.00

PROPERTY OWNERS:

Cn Mining Services Pty Ltd

Please detach & return with payment or leave intact if paying in person

ASSESSMENT NUMBER: A5092

Cn Mining Services Pty Ltd

OPTION 1 DUE: 29.11.2016

\$3,652.91

OWNER NAME:

PROPERTY DETAILS: E29/00932 MINING TENEMENT

OPTION 2 DUE: 29.11.2016

\$0.00

PAYMENT BY MAIL:

Make cheques payable to SHIRE OF MENZIES, and crossed "NOT NEGOTIABLE". Complete and mail the cheque and this payment slip to Shire of Menzies, PO Box 4, Menzies WA 6436. The top portion of the notice should be retained as your record. No receipt will be issued unless entire notice is sent with payment.



PAY IN PERSON Present this notice INTACT to the cashier at the Shire of Menzies 124 Shenton Street Menzies WA 6436. Your payment must be received IN OUR OFFICE BY 4pm on the due date to be considered on time



PAY BY CREDIT CARD: Pay by MasterCard or Visa in person or call us on (08) 9024 2041



PAY VIA INTERNET TRANSFER: BSB 086-712 A@age88336 904. Please use your assessment number as a reference or send a remittance

advice to rates@menzies wa gov.au

Carol McAllan

From:

Shaun G <shaun.giacomo@gmail.com>

Sent:

Wednesday, 14 June 2017 4:00 PM

To:

Carol McAllan

Subject:

Re: To Carol McAllen

Carol.

Thanks so much for your reply.

I am happy to consider the amount in dispute, despite such "confusion". The Dept of Mines is categorically clear regarding when tenure ceased, because I have discussed this with them.

Regarding amounts "owed" I would not be happy to consider the accrued interest component as either fair or reasonable.

If you can pass this to Council for consideration that is appreciated.

Please recall that I requested a REDUCTION in charges due to road closures, and received no reply from council.

Or, at worst Council should consider writing this off in full.

Junior explorers have no money. CNM is no different.

Hoping to finalise ASAP.

Thankyou.

Carol McAllan

From:

Shaun G <shaun.giacomo@gmail.com>

Sent:

Thursday, 15 June 2017 3:34 PM

To:

Carol McAllan

Subject:

Fwd: Rates assessement number A5092

Carol, my request as per 2015 which was unanswered.

And I believe was a valid request.

Shaun.

----- Forwarded message ------

From: Shaun G <shaun.giacomo@gmail.com>

Date: Wed, Sep 23, 2015 at 9:27 AM

Subject: Rates assessement number A5092

To: admin@menzies.wa.gov.au

Dear Sir.

I wish to seek a rates reduction for my property E29/00932 Mining Tenement.

A you will be aware, the Shire is proposing/has closed 13 roads in the shire including the access to my project (Goongarrie Road). On the basis that these are non essential and non beneficial. I do understand that this would reduce Council costs, but conversely, it may result in additional impost on me as the tenement holder.

Apologies that i have not yet made payment which was due on 17.09.15 as i have only just become aware that i have overlooked the first installment.

Thankyou so much. Shaun Giacomo. +61 418 902 400

12.2.4 Differential Rating

LOCATION: N/A

APPLICANT: N/A

DOCUMENT REF: EDM 262

DISCLOSURE OF INTEREST: The Author has no interest to disclose

DATE: 23 June 2017

AUTHOR: Rhonda Evans, Chief Executive Officer

ATTACHMENT: 12.2.4.1 Advertising of Differential Rates

RECOMMENDATION:

That Council note that no objections to the proposed differential rates as published on 1 June 2017 have been received.

VOTING REQUIREMENTS: Absolute Majority

IN BRIEF:

To consider objections received following the advertising of proposed differential rates on 1 June 2017.

RELEVANT TO STRATEGIC PLAN:

14.1 Sustainable local economy encouraged

- A strong local economy, diversified through encouraging commercial growth, which provides jobs and services.
- The acquisition of appropriate resources to assist with economic and tourism planning and development.
- The installation of State Government infrastructure such as power, water and broadband to facilitate residential and commercial growth

14.2 Strong sense of community maintained

- Our community will have access to all necessary service requirements.
- The Shire to acquire appropriate resources to assist with developing the services and facilities required by the community.

14.3 Active civic leadership achieved

- Regularly review plans with community consultation on significant decisions affecting the shire.
- Where possible, support opportunities to build the capacity of the community within the Shire of Menzies.

- Regularly monitor and report on the Shire's activities, budgets, plans and performance.
- Maintain sustainability through our leadership, our regional and government partnerships and ensure we make informed resource decisions for our community good.
- Continue to engage with our community, to advocate on behalf of our community, to be accountable and to manage within our governance and legislative framework.

STATUTORY AUTHORITY:

Local Government Act 1995 Section 6.35

POLICY IMPLICATIONS:

Department of Local Government and communities Rating Policy

FINANCIAL IMPLICATIONS:

The level of rating must reflect the expenditure adopted in the proposed Budget for the year ending 30 June 2018. The basis for this proposal is the Corporate Plan.

RISK ASSESSMENTS:

OP14 Council does not raise the correct level of rate income.

BACKGROUND:

In May 2017, Council considered the level of proposed rating for the 2017/2018 financial year. It reviewed the Local Government Cost Index, the needs of the Shire, and the aims of the Community Strategic Plan. It was then proposed to increase the rate in the dollar and minimum rates by 1.75%. Minimum rates for Gross Rental Value Vacant Land will reduce to \$200.

COMMENT:

Council undertook a major review of rating load share in July 2016. This year, the sector to be reviewed is one where there is a high level of unpaid rates. Of the 216 properties in this category, 113 remain unpaid. The majority of these properties may prove to be unrecoverable as the owners are in many cases deceased. This is recognised in the value of the budget provision for doubtful debts. The properties in this rate category will also be the focus of the imminent Town Planning Scheme review.



Notice of Intention to Levy Differential Rates

In accordance with section of the Local Government Act 1995, notice is hereby given to ratepayers of the intention of the Shire of Menzies to levy the following differential rates for each category for the 2017/18 financial year.

Rate Category	Minimum Rates \$	Rate in \$ cents
Gross Rental Value Areas		
GRV General	311.00	8.32
GRV Vacant	200.00	8.34
Unimproved Value Areas		
UV Mining Operations	311.00	15.97
UV Exploration	275.00	14.73
UV Prospecting	244.00	14.51
UV Pastoral and Other	311.00	8.14

Electors and Ratepayers are invited to make written submissions on the proposed differential and minimum rates for Council's consideration. Submissions are to be addressed to the Shire of Menzies, PO Box 4, Menzies WA 6436, submitted at the Shire of Menzies Administration Office, Shenton Street Menzies, or submitted via email to admin@menzies.wa.gov.au.

No submissions will be considered after 4pm, 26 June 2016.

Electors and Ratepayers are also advised that a statement of Objectives and Reasons for the proposed differential rates, adopted at the Ordinary Meeting of Council on 25 May 2016 is available for inspection at the Administration Office, Shenton Street Menzies and at the Council Web-site www.menzies.wa.gov.au.

All submissions received, will be considered by Council prior to final adoption of the Differential Rates for 2017/18 and incorporation into the Budget (with or without modification) for final adoption by Council.

Should you required further information regarding the above, please contact the Chief Executive Officer on 08 9024 2041.

Rhonda Evans Chief Executive Officer

12.2.4 Differential Rating

12.4 COMMUNITY DEVELOPMENT

12.4.1 Report Lady Shenton Building for the Month of April 2017

LOCATION: Lady Shenton Building

APPLICANT: N/A

DOCUMENT REF: ADM281

DISCLOSURE OF INTEREST: The Author has no interest to disclose

DATE: 22 June 2017

AUTHOR: Rhonda Evans, Chief Executive Officer

ATTACHMENT: 12.4.1-1 Monthly Sales Categories Report for May 2017

12.4.1-2 Monthly Department Sales Report for May 2017

RECOMMENDATION:

That Council receive the report of the activities in the Lady Shenton Building for the month of May 2017 for information.

VOTING REQUIREMENTS: Simple Majority

IN BRIEF:

The Menzies Community Resource Centre, Visitor Centre, Community Postal Agency and Caravan Park operate from the Lady Shenton Building on the corner of Brown and Shenton Street.

Visitor Centre Sales Year to Date \$35,920 Year to Date Prior Year \$28,196

Caravan Park income Year to Date \$56,669 Year to Date Prior Year \$44,478

RELEVANT TO STRATEGIC PLAN:

Sustainable local economy encouraged

- The significant natural features of the shire for tourism.
- The acquisition of appropriate resources to assist with economic and tourism planning and development.

Strong sense of community maintained

- Our community will value each other, building relationships and networks to interact, socialise and for recreation.
- Our community will have access to all necessary service requirements.
- The Shire to acquire appropriate resources to assist with developing the services and facilities required by the community.

Active civic leadership achieved

- Where possible, support opportunities to build the capacity of the community within the Shire of Menzies.
- Regularly monitor and report on the Shire's activities, budgets, plans and performance.
- Continue to engage with our community, to advocate on behalf of our community, to be accountable and to manage within our governance and legislative framework.
- Continue to participate in regional activities to the benefit of our community.

STATUTORY AUTHORITY: Nil

POLICY IMPLICATIONS: Nil

FINANCIAL IMPLICATIONS: Nil

RISK ASSESSMENTS:

No Risk Assessment has been undertaken relating to this item.

BACKGROUND:

The Lady Shenton building operates the CRC and Menzies Visitor Centre and administers the Menzies Caravan Park. The statistics are compiled each month by the operator for recording purposes.

COMMENT:

Community Resource Centre (CRC)

This month has seen **71** patrons at the CRC and a total of 95 copies of the Menzies Matters were printed in May 2017.

Visitor Centre

May saw **598** visitors to The Visitor Centre. We continue to encourage customer feedback by way of the Lake Ballard Surveys. The Facebook continues to convey information to people online.

Community Postal Agency

We had a total of 247 Postal Customers for May 2017.

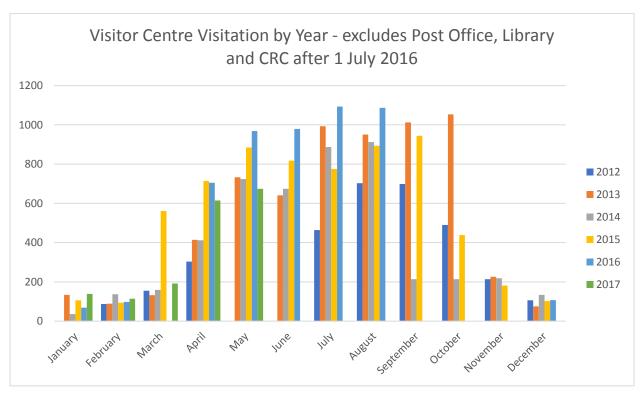
Caravan Park

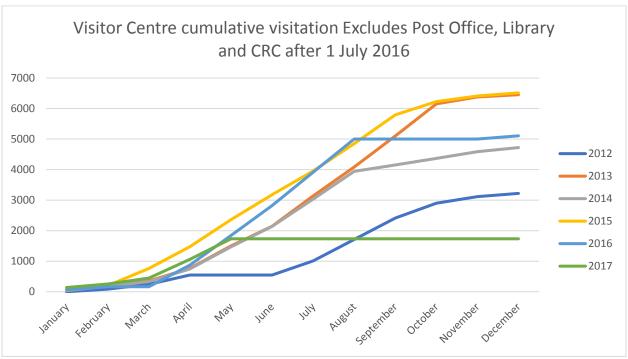
A total of \$7,262 was taken for the month of May 2017.

Statistics

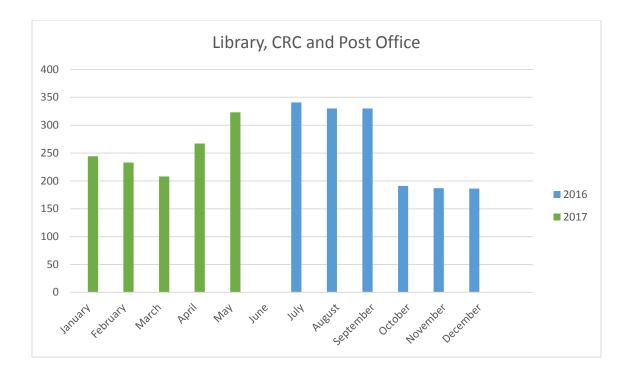
An increased variety of statistics are now being provided. For the most part, I have concentrated on numbers rather than income, as the Caravan Park generates about 75% of the income from this facility.

Client Statistics

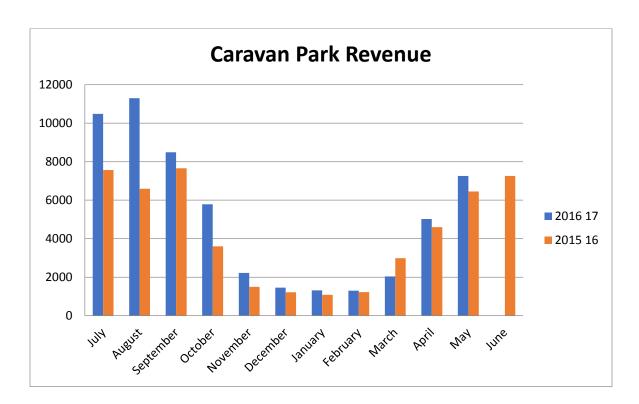




Client Statistics



Revenue Statistics



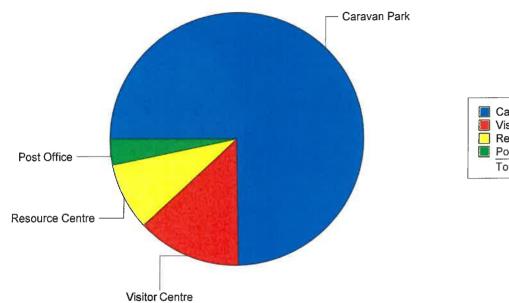
Menzies CRC (pos2)

Sales Categories Report 01 May 2017 00:00:00 to 31 May 2017 23:59:59

Printed 23/06/2017 07:41:10

Page 1 of 1

			Sales		
Code	Description	Quantity	Amount	%	
1	Resource Centre	33.0000	923.10	8.74	
2	Caravan Park	220.0000	7,878.00	74.58	
3	Visitor Centre	131.0000	1,418.19	13.43	
4	Post Office	33.0000	343.18	3.25	
		417.0000	10,562.47		
		417.0000	10,502.47		



Caravan Park	7878.00	74.6%
Visitor Centre	1418.19	13.4%
Resource Centre	923.10	8.7%
Post Office	343.18	3.2%
Total:	10562.47	100.0%

Menzies CRC (pos2)

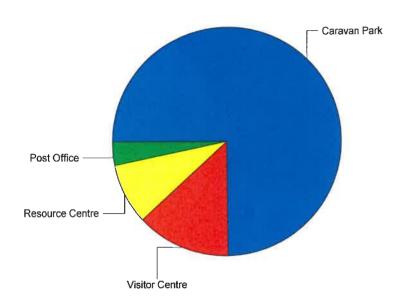
Sales Categories Report

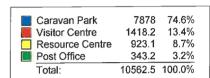
Printed 23/06/2017 07:40:09

Page 1 of 1

01 May 2017 00	0:00:00 to 31 Ma	y 2017 23:59:59
----------------	------------------	-----------------

	Description	Sales			Profit	
Code I		Quantity	Amount	%	Amount	%
1 F	Resource Centre	33.0000	923.10	8.74	7.72	0.92
2 (Caravan Park	220.0000	7,878.00	74.58	7,161.78	100.00
3 \	/isitor Centre	131.0000	1,418.19	13.43	827.83	64.21
4 F	Post Office	33.0000	343.18	3.25	215.97	69.23
		417.0000	10,562.47	-	8,213.31	85.54





12.5 MANAGEMENT AND POLICY

12.5.1 Actions performed under Delegation for the month of May 2017

LOCATION: N/A

APPLICANT: N/A

DOCUMENT REF: EDM 058

DISCLOSURE OF INTEREST: The Author has no interest to disclose

DATE: 1 June 2017

AUTHOR: Deborah Whitehead, Executive Assistant

ATTACHMENT: Nil

RECOMMENDATION:

That Council receive the report of the actions performed under delegation for the month of April 2017 for information.

VOTING REQUIREMENTS: Simple Majority

IN BRIEF:

To report back to Council actions performed under delegated authority from the period 1 May 2017 to 31 May 2017.

RELEVANT TO STRATEGIC PLAN:

Active civic leadership achieved

- Regularly monitor and report on the Shire's activities, budgets, plans and performance.
- Maintain sustainability through our leadership, our regional and government partnerships and ensure we make informed resource decisions for our community good.

STATUTORY AUTHORITY: Nil

POLICY IMPLICATIONS: Nil

FINANCIAL IMPLICATIONS: Nil

RISK ASSESSMENTS:

OP13 Governance – Council does not comply with statutory requirements

BACKGROUND:

To increase transparency this report has been prepared for Council and includes all actions performed under delegated authority for:-

- Bushfire
- Common Seal
- Planning Approvals
- Building Permits
- Health Approvals
- Ranger related Dog Issues

The following tables outline the actions performed within the organisation relative to delegated authority from the period 1 May 2017 to 31 May 2017.

Bushfire

No delegated decisions were undertaken by the Shire of Menzies pursuant to bushfire matters from the period 1 May 2017 to 31 May 2017.

Common Seal

Date of	Decision	Decision details	Applicant	Other affected
decision	ref:			person(s)
15/5/2017	N/A	Transfer of land from	Gary Penn	N/A
		Gary Penn Nominees to	Nominees	
		Shire of Menzies		
		Certificate of Titles:		
		V112/F105; V167/F74;		
		V213/F127; V306/F39;		
		V376/F156; V394/F176;		
		V401/F107; 403/F61;		
		V417/165; V447/F167		

Planning Approvals

No delegated decisions were undertaken by the Shire of Menzies pursuant to Planning Approvals from the period 1 May 2017 to 31 May 2017.

Building Permits (including Septic Tank approvals)

No delegated decisions were undertaken by the Shire of Menzies pursuant to Building Permits from the period 1 May 2017 to 31 May 2017.

Health Approvals

No delegated decisions were undertaken by the Shire of Menzies pursuant to Health Approvals from the period 1 May 2017 to 31 May 2017.

Ranger Related Dog Issues

No delegated decisions were undertaken by the Shire of Menzies pursuant to Ranger related Dog from the period 1 May 2017 to 31 May 2017.

12.5.2 Guidelines – Events and School Holiday Program Guidelines

LOCATION: N/A

APPLICANT: N/A

DOCUMENT REF: EDM 014

DISCLOSURE OF INTEREST: The Author has no interest to disclose

DATE: 23 June 2017

AUTHOR: Rhonda Evans, Chief Executive Officer

ATTACHMENT: 12.5.2 Events and School Holiday Programs Guidelines

RECOMMENDATION:

That Council endorse the guidelines for Special Events and School Holiday Programs as Attached.

VOTING REQUIREMENTS: Simple Majority

IN BRIEF:

The budget for the year ended 30 June 2017 made provision for events and School Holiday Activities. The events scheduled are chosen following consultation by the Chief Executive Officer with Council and members of the community, most of whom are involved in some way with the running of the events.

RELEVANT TO STRATEGIC PLAN:

14.2 Strong sense of community maintained

- Our community will be cohesive, inclusive and interactive, where people feel safe, are welcomed and can live comfortably.
- Our community will value each other, building relationships and networks to interact, socialise and for recreation.
- Our community will have access to all necessary service requirements.
- The Shire to review disability access throughout the Shire of Menzies.
- The Shire to acquire appropriate resources to assist with developing the services and facilities required by the community.

14.3 Active civic leadership achieved

- Where possible, support opportunities to build the capacity of the community within the Shire of Menzies.
- Regularly monitor and report on the Shire's activities, budgets, plans and performance.
- Maintain sustainability through our leadership, our regional and government partnerships and ensure we make informed resource decisions for our

community good.

 Continue to engage with our community, to advocate on behalf of our community, to be accountable and to manage within our governance and legislative framework.

14.4 Heritage & Natural assets conserved

- Our natural environment will be protected and preserved for future generations.
- A strengthening of our cultural and heritage awareness and values.

STATUTORY AUTHORITY: Nil

POLICY IMPLICATIONS: Nil

FINANCIAL IMPLICATIONS: Nil

RISK ASSESSMENTS:

There is no current risk assessment related to this matter.

BACKGROUND:

The "Special Events and School Holiday Program Guidelines" are presented to communicate to Council and the Community the rules by which events will operate. These rules do not apply to activities run by the Shire as part of its normal operations. The Events referred to are specific one-of events which may run as the result of a request by the community.

COMMENT:

The guidelines are set to

- 1. minimise the risk to Council when children are under the care and control of employees (volunteers are considered to be employees for this purpose)
- 2. to promote transparency in the approval of special events, and ensure that the process is understood by all.

The contribution of \$5 per day per family for out of town activities is considered to be a token contribution, and where possible, sponsorship of the programs will be sought.



Menzies Special Events and School Holiday Program Guidelines

Events for Children Under 18 Years

All supervisors and volunteers must hold a current working with children certificate. Where possible at least one member of the group will hold First Aid Accreditation.

Disclaimer to be signed by parent or carer for each child. (can be done for period as determined)

Out of Town Activities

- 1. Minimum age for children is 5 years. Younger children may only be accepted if one volunteer for each child is in attendance.
- 2. A Driver cannot also be paid as carer during period of travel -
- 3. Minimum ratios of paid workers will be
- 5 to 8 years 1 adult to 6 children
- 9 to 12 years 1 adult to 8 children
- 13 18 years 1 adult to 10 children
- Minimum number of supervisors to be two
- 4. Additional supervisors volunteers are encouraged. Costs will be covered for upto double the minimum supervisory numbers. i.e. if two supervisors paid, costs (excluding wages) will be paid.
- 5. Where excursion is for overnight, supervisor numbers will be doubled.
- 6. Meal allowance for each child will be agreed prior to each event additional costs to be borne by participants
- 7. Each family will be required to contribute \$5 per day for each event

Town Based Events

- 1. Where possible facilities and equipment will be provided free of charge
- 2. Morning / afternoon tea will be provided as appropriate
- 3. Meal will be provided as appropriate (\$2 donation from non-participants will be requested)
- 4. Town Hall and Lady Shenton based activities will have one paid supervisor for each session. Volunteers will be sought to assist.

Alternate

Where MAC to fully operate Holiday Program – a payment of up to \$70 per day per child for approved program.

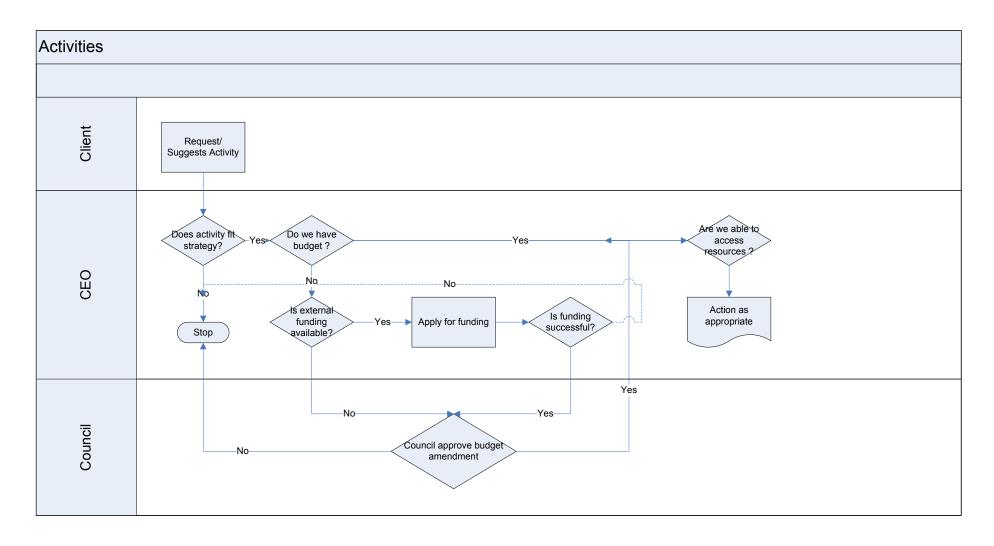
- 1. Maximum of 5 activity days per term April, July and September holiday period
- 2. Maximum of 5 town based and 5 out of town based activities for January break

Additional

Where specialist paid programs are operated in the town/community, separate budget to be submitted. Refer to attached workflow for activities.



Menzies Special Events and School Holiday Program Guidelines



12.5.3 Application for Prospecting Licence 29/2414

LOCATION: P29/2414

APPLICANT: Melville Raymond Dalla Costa

DOCUMENT REF: EDM 294/8821

DISCLOSURE OF INTEREST: The Author has no interest to disclose

DATE: 21 June 2017

AUTHOR: Rhonda Evans, Chief Executive Officer

ATTACHMENT: 12.5.3.1 Department of Lands – Application

12.5.3.2 Overlay of proposed lease over townsite

map

RECOMMENDATION:

That Council advise the Department of Lands that is has no objection to Prospecting Licence 29/2414 subject to the following conditions:

- 1. Upon the granting of the licence, the applicant must notify all property owners and lease holders within the area of the Prospecting Licence 29/2414 of their rights and obligations in relation to the granting of the prospecting lease.
- 2. Any area to be disturbed to be identified and photographed to ensure no existing structures or landmarks are affected by mining associated activity
- 3. Any disturbance to the area be reinstated at the conclusion of prospecting activity.
- 4. Where activity is to be undertaken within 500 meters of a dwelling or occupied area, all owners and occupiers are to be notified of the activity proposed.
- 5. All activity to be undertaken during the hours of daylight.

VOTING REQUIREMENTS: Simple Majority

IN BRIEF:

Notice of an Application by Melville Raymond Dalla Costa to the Department of Mines and Petroleum has been presented to Council by the Department of Lands for comment.

RELEVANT TO STRATEGIC PLAN:

14.1 Sustainable local economy encouraged

• A strong local economy, diversified through encouraging commercial growth, which provides jobs and services.

- A local economy that has close working partnerships with mining companies and other industries.
- A local economy accessing the commercial options and services in place, for timely development.
- The acquisition of appropriate resources to assist with economic and tourism planning and development.

14.2 Strong sense of community maintained

• Our community will be cohesive, inclusive and interactive, where people feel safe, are welcomed and can live comfortably.

14.3 Active civic leadership achieved

- Regularly review plans with community consultation on significant decisions affecting the shire.
- Where possible, support opportunities to build the capacity of the community within the Shire of Menzies.

14.4 Heritage & Natural assets conserved

• Our natural environment will be protected and preserved for future generations.

STATUTORY AUTHORITY: Nil

OLICY IMPLICATIONS:

There is no policy relating to the matter.

FINANCIAL IMPLICATIONS:

Additional rating income would be generated following the approval of this application.

RISK ASSESSMENTS:

This activity presents little or no risk to Council. However, active mining may cause loss of amenity to residents for the period of prospecting.

BACKGROUND:

The proposed prospecting licence is to the north and east of the Menzies town site, adjacent to the Goldfields Highway and properties to the east of the railway line.

COMMENT:

The Department of Mines and Petroleum on behalf of Melville Raymond Della costa is seeing comments in recommendation with regard to the impact of the application over the areas as outlines on the attached maps. The area covers the town site north of Kensington Street. This area includes the Menzies Community School.

Whilst we have been assured that any mining activity would use sub-surface methods of extraction with the mine access outside the buffer zone around the town-site, It is the personal belief of the author that the granting of prospecting licences over a town site should preclude the ability of the lease holder from physical investigation of the lease, and limit to non invasive methods of determining mineralisation. The recommendation of the Officer reflects an acceptance of current legislation and the limitations of Local Government in this area.



Government of Western Australia Department of Lands

Regional and Metro Services

Our ref:

02780-1902

JOB No: 171009

Enquiries: Jihan Baroquillo Ph:

(08) 6552 4752

Fax:

(08) 6552 4413

Email:

jihan.baroquillo@lands.wa.qov.au

28 May 2017

Shire of Menzies PO Box 4 **MENZIES WA 6436**

FILE:	16						
CEO	PRES						
0 6 JUN 2017							
DOEOT	TWO T						
MWS	EHO						
CEOXA	STAFF						

Dear Sir/Madam

APPLICATION FOR PROSPECTING LICENCE 29/2414 SITUATED ON MENZIES TOWNSITE - MEVILLE RAYMOND DALLA COSTA - SHIRE OF MENZIES

Acting on behalf of Melville Raymond Dalla Costa (the applicant), the Department of Mines and Petroleum (DMP) has applied to the Hon Minister for Lands to consent to mine over portions of the declared Menzies Townsite.

The land covered by Prospecting Licence 29/2414 includes:

- Reserve 8509 comprising of Lots 151 and 152 on Deposited Plan 35568 managed by the Shire of Menzies for the purpose of "Common";
- Reserve 4592 managed by the Shire of Menzies for the purpose of "Recreation";
- Unmanaged Reserve 8795 comprising of Lot 1041 on Deposited Plan 110017 for the purpose of "Drill Hall":
- Reserve 6346 comprising of Lot 500 on Deposited Plan 65986 managed by the Shire of Menzies for the purpose of "Use and Requirements of the Shire of Menzies";
- Unmanaged Reserve 8654 comprising of Lots 884 and 885 on Deposited Plan 222801 for the purpose of "Inspector of Mines Quarters";
- Unmanaged Reserve 6788 comprising of Lots 889, 878 and 883 on Deposited Plan 222801 for the purpose of "Excepted for Sale";
- Unmanaged Reserve 9116 comprising of Lot 870 on Deposited Plan 222801 for the purpose of "Manse Site Presbyterian";
- Unmanaged Reserve 5115 comprising Lot 426 on Deposited Plan 222801 for the purpose of "Public Utility";
- Unmanaged Reserve 5108 comprising of Lot 429 on Deposited Plan 222801 for the purpose of "School Site";
- Unmanaged Reserve 5112 comprising of Lot 299 on Deposited Plan 222801 for the purpose of "Public Utility";
- Unmanaged Reserve 8332 comprising of Lots 318 and 319 on Deposited Plan 222801 for the purpose of "Public Buildings Mines Department;
- Unmanaged Reserve 5114 comprising of Lot 645 on Deposited Plan 222798 for the purpose of "Public Utility";
- Unmanaged Reserve 9040 comprising of Lot 3001 on Deposited Plan 45374 for the purpose of "Water Act 57 Vic No 20";
- Unmanaged Reserve 5109 comprising of Lot 548 on Deposited Plan 222801 for the purpose of "Recreation";

Gordon Stephenson House, 140 William Street Perth Western Australia 6000 PO Box 1143 West Perth Western Australia 6872 Telephone (08) 6552 4400 Facsimile (08) 6552 4417 Freecall: 1800 735 784 (Country only) Email: info@lands.wa.gov.au Website: www.lands.wa.gov.au ABN: 68 565 723 484

- Unmanaged Reserve 5113 comprising of Lot 542 on Deposited Plan 222798 for the purpose "Public Utility";
- Unmanaged Reserve 5110 comprising of Lot 200 on Deposited Plan 222797 for the "Public Utility"; and
- Unmanaged Reserve 5111 comprising of Lot 201 on Deposited Plan 222797 for the purpose "Public Utility".

Could you please provide your comments and confirm if there are any objections in the Minister for Lands approving the abovementioned Prospecting Licence.

For your assistance, please find enclosed a copy of the mining tenement summary report, SmartPlan graphic showing the Prospecting Licence and surrounding area(s) and aerial photography.

If you have any queries, please do not hesitate to contact me.

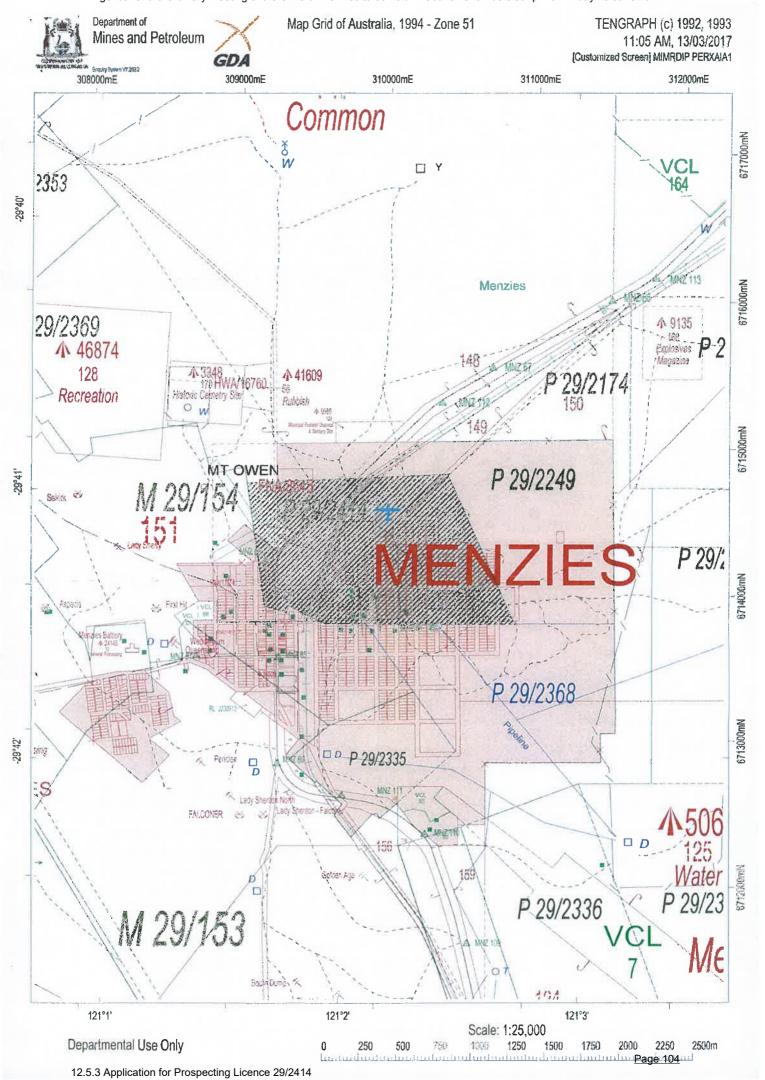
Yours sincerely,

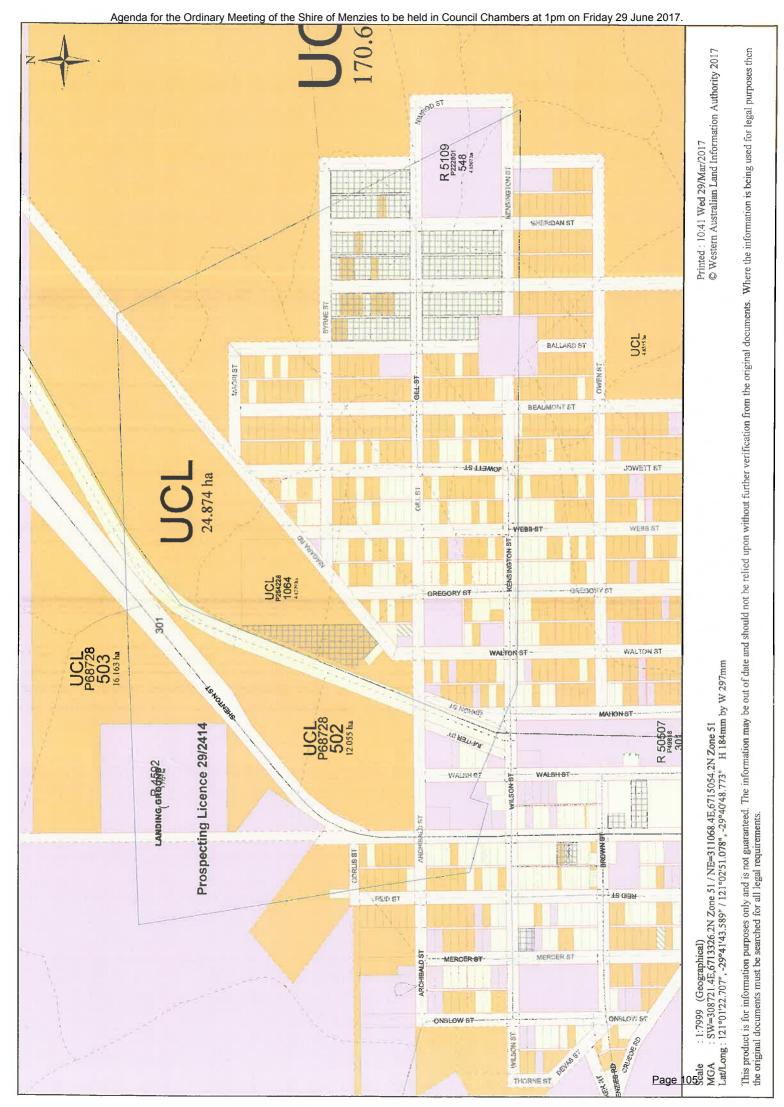
Jihan Baroquillo

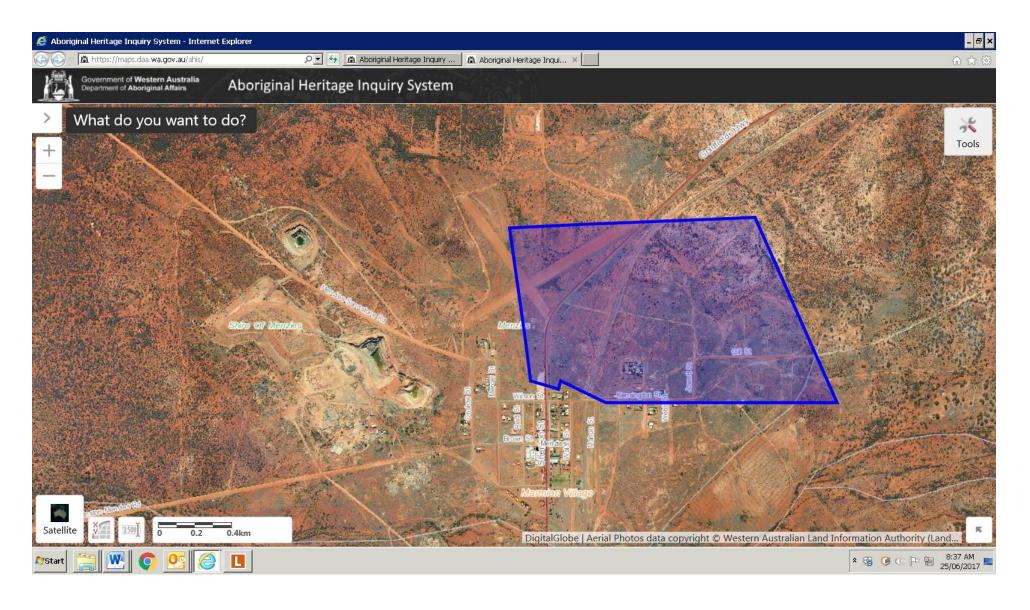
A/State Land Officer - Goldfields Esperance Wheatbelt Region

Regional Metro Services

woquell







12.5.3 Application for Prospecting Licence 29/2414

12.5.4 Local Government Ordinary Election 2017

LOCATION: N/A

APPLICANT: N/A

DOCUMENT REF: EDM 111

DISCLOSURE OF INTEREST: The Author has no interest to disclose

DATE: 21 June 2017

AUTHOR: Rhonda Evans, Chief Executive Officer

ATTACHMENT: 12.5.4.1 WA Electoral Commission quote

RECOMMENDATION:

That Council:

- 1. Declare, in accordance with Section 4.20(4) of the Local Government Act 1995, the Electoral commissioner to be responsible for the conduct of the 2017 ordinary elections together with any other elections or polls which may be required; and
- 2. Resolve that in accordance with Section 4.61(2) of the Local Government Act 1995, that the method of conducting the election will be as a postal election.

VOTING REQUIREMENTS: Absolute Requirement

IN BRIEF:

Council must consider whether to appoint the Western Australian Electoral Commission (WAEC) to conduct the Local Government Ordinary Election to be held on 21 October 2017, or to conduct the election using it's own resources.

RELEVANT TO STRATEGIC PLAN:

14.2 Strong sense of community maintained

- Our community will be cohesive, inclusive and interactive, where people feel safe, are welcomed and can live comfortably.
- Our community will value each other, building relationships and networks to interact, socialise and for recreation.
- Our community will have access to all necessary service requirements.
- The Shire to review disability access throughout the Shire of Menzies.
- The Shire to acquire appropriate resources to assist with developing the services and facilities required by the community.

14.3 Active civic leadership achieved

• Regularly review plans with community consultation on significant decisions affecting the shire.

- Maintain sustainability through our leadership, our regional and government partnerships and ensure we make informed resource decisions for our community good.
- Continue to engage with our community, to advocate on behalf of our community, to be accountable and to manage within our governance and legislative framework.

STATUTORY AUTHORITY:

Local Government Act 1995 Section 4.4 Local Government Act 1995 Section 4.20(4) Local Government Act 1995 Section 4.61(2)

POLICY IMPLICATIONS: Nil

FINANCIAL IMPLICATIONS:

The cost of the election will be provided for in the next financial year adopted budget.

RISK ASSESSMENTS: Nil

BACKGROUND:

A Local Government Ordinary Election will be conducted in Saturday 21 October 2017 for two Rural Ward seats (Crs J Dwyer and I Tucker) and two Town Ward seats (Crs J Mazza and J Lee), all of which will become vacant at that time.

COMMENT:

A quotation has been received from WAEC, offering to conduct a postal vote ele3ction and is presented as attached.



LGE 028

WESTERN AUSTRALIAN Electoral Commission

Mr Pascoe Durtanovich Acting Chief Executive Officer Shire of Menzies Shenton Street MENZIES WA 6436

FILE:	18000
non-	PRESI
	NOV 2016
DOEO	MCO
MWS	EHO
CEOXA	STAFF

Dear Mr Durtanovich

Local Government Ordinary Election: 2017

The next local government ordinary elections are being held on 21 October 2017. While this is still some distance in the future, I have enclosed an estimate for your next ordinary election to assist in your 2017/2018 budget preparations.

The estimated cost for the 2017 election if conducted as a postal ballot is \$12,000 inc GST, which has been based on the following assumptions:

- 250 electors
- response rate of approximately 55%
- 4 vacancies
- count to be conducted at the offices of the Shire of Menzies
- appointment of a local Returning Officer
- regular Australia Post delivery service to apply.

This cost estimate includes a proposed increase in the postage rate by Australia Post effective from 4 January 2017. An additional amount of \$65 will be incurred if your Council decides to opt for the Australia Post Priority Service for the lodgement of election packages. Recent experiences with Australia Post indicate that Councils should seriously consider using the regular mail delivery service for the lodgement of the election packages. The additional cost of priority mail does not significantly speed up the delivery of the election packages.

Since the October 2015 Local Government Ordinary Elections were conducted, Australia Post has implemented the following percentage cost increases for its various mail services:

Regular Mail Delivery - 42% Priority Mail Delivery - 60.5% Priority Reply Paid - 80.5%



Costs not incorporated in this estimate include:

- non-statutory advertising (ie any additional advertisements in community newspapers and promotional advertising)
- any legal expenses other than those that are determined to be borne by the Western Australian Electoral Commission in a Court of Disputed Returns
- one local government staff member to work in the polling place on election day

The Commission is required by the Local Government Act to conduct local government elections on a full cost recovery basis and you should note that this is an estimate only and may vary depending on a range of factors including the cost of materials or number of replies received. The basis for charges is all materials at cost and a margin on staff time only

The current procedure required by the Act is that my written agreement has to be obtained before the vote by Council is taken. To facilitate the process, you can take this letter as my agreement to be responsible for the conduct of the ordinary elections in 2017 for the Shire of Menzies in accordance with section 4.20(4) of the *Local Government Act 1995*, together with any other elections or polls that may also be required. My agreement is subject to the proviso that the Shire of Menzies also wishes to have the election undertaken by the Western Australian Electoral Commission as a postal election.

In order to achieve this, your council would need to pass the following two motions by absolute majority:

- Declare, in accordance with section 4.20(4) of the Local Government Act 1995, the Electoral Commissioner to be responsible for the conduct of the 2015 ordinary elections together with any other elections or polls which may be required
- Decide, in accordance with section 4.61(2) of the Local Government Act 1995 that the method of conducting the election will be as a postal election.

I look forward to conducting this election for the Shire of Menzies in anticipation of an affirmative vote by Council.

Yours sincerely

David Kerslake

ELECTORAL COMMISSIONER

24 November 2016

12.5.5 GVROC – Minutes of CEO's Group meeting held on 26 May 2017

LOCATION: N/A

APPLICANT: N/A

DOCUMENT REF: EDM 126

DISCLOSURE OF INTEREST: The Author has no interest to disclose

DATE: 23 June 2017

AUTHOR: Rhonda Evans, Chief Executive Officer

ATTACHMENT: 12.5.5.1 Minutes 26 May 2017

RECOMMENDATION:

That Council receive the Minutes of the GVROC CEO's Group Meeting held on 26 May 2017.

VOTING REQUIREMENTS: Simple Majority

IN BRIEF:

The minutes of the CEO's Group of the GVROC meeting held on 26 May 2017 are attached. Three resolutions are brought to the attention of Council.

Item 6.1 Establishment of a Working Party by GVROC to address Law and Order

issues across the Goldfields-Esperance Region.

Item 6.3 Review of the Goldfields Records Storage Facility.

Item 6.4 Implementation of the GVROC Strategic Plan.

RELEVANT TO STRATEGIC PLAN:

14.1 Sustainable local economy encouraged

- A strong local economy, diversified through encouraging commercial growth, which provides jobs and services.
- A local economy that has close working partnerships with mining companies and other industries.

14.2 Active civic leadership achieved

- Maintain sustainability through our leadership, our regional and government partnerships and ensure we make informed resource decisions for our community good.
- Continue to engage with our community, to advocate on behalf of our community, to be accountable and to manage within our governance and legislative framework.
- Continue to participate in regional activities to the benefit of our community.

STATUTORY AUTHORITY: Nil

POLICY IMPLICATIONS: Nil

FINANCIAL IMPLICATIONS: Nil

RISK ASSESSMENTS: Nil

BACKGROUND:

The GVROC consisting of ten Councils in the Goldfields Esperance region meets ten times per annum. Each alternate meeting includes representation from both Councillor and CEO's. The intervening months, the CEO's meet as a group. The attached minutes are from the May 2017 meeting of the CEO's.

COMMENT:

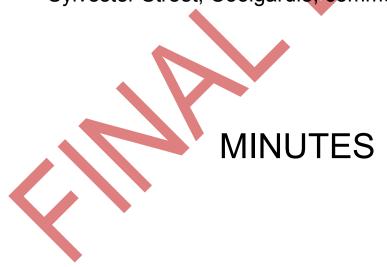
The resolutions from the CEO's meeting will now go forward for consideration by the full meeting to be held on 30 June 2017. It should be noted that a number of the resolutions from this meeting will be included in the Strategic Plan for the GVROC, and may subsequently have an impact on Council's forthcoming Strategic Plan.



Ph: (08) 9328 1991 Fax: (08) 9228 0071 PO BOX 6456 EAST PERTH WA 6892 Email: hwestcott@wsquared.com.au

GVROC CEOs Group Meeting

Friday 26 May 2017
In-Person Meeting
Council Chambers, Shire of Coolgardie
Sylvester Street, Coolgardie, commencing at 8.36am



CONTENTS

1.	DEC	LARATION OF INTEREST	3
2.	OPE	NING AND ANNOUNCEMENTS	3
3.	3.1 3.2	ORD OF ATTENDANCE, APOLOGIES AND LEAVE OF ABSENCE	3
4.	GUE	ST SPEAKERS/PRESENTATIONS	3
5.	MINU	JTES OF MEETINGS	4
	5.15.25.3	Minutes of a Meeting of the Goldfields Voluntary Regional Organisation of Councils (GVROC) CEOs Group held Friday 24 March 2017 (Attachment)	
6.	GVR	OC BUSINESS	5
	6.1 6.2 6.3 6.4 6.5	Establishment of a Working Party by GVROC to Address Law and Order Issues across the Goldfields Esperance Region	8
7.	LATE	EITEMS as notified, introduced by decision of the Meeting	16
	7.1 7.2 7.3	Information Sharing	
8.	FUTU	JRE MEETINGS/FUNCTIONS	16
9.	CLO	SURE OF MEETING	16



- Page 3 -

GOLDFIELDS VOLUNTARY REGIONAL ORGANISATION OF COUNCILS (GVROC) CEOS GROUP MEETING

An in-person meeting of the GVROC CEOs Group held in the Council Chambers, Shire of Coolgardie Sylvester Street, Coolgardie on Friday 26 May 2017, commencing at 8.36am

MINUTES

1. DECLARATION OF INTEREST

Pursuant to the Code of Conduct, Councillors and CEOs must declare to the Chair any potential conflict of interest they may have in a matter before the Goldfields Voluntary Regional Organisation of Councils as soon as they become aware of it. Councillors, CEOs and Deputies may be directly or indirectly associated with some recommendations of the Goldfields Voluntary Regional Organisation of Councils. If you are affected by these recommendations, please excuse yourself from the meeting and do not participate in deliberations.

2. OPENING AND ANNOUNCEMENTS

The purpose of the meeting is to discuss business related to the activities of the Goldfields Voluntary Regional Organisation of Councils.

3. RECORD OF ATTENDANCE, APOLOGIES AND LEAVE OF ABSENCE

3.1 Attendance

Mr James Trail (Chair)
Mr Doug Stead
Mr Matthew Scott
Mr John Walker
Mr Jim Epis
Ms Rhonda Evans (entered the meeting at 9.30am)
Mr Ian Fitzgerald

A/CEO, Shire of Coolgardie CEO, Shire of Dundas CEO, Shire of Esperance CEO City of Kalgoorlie-Boulder CEO, Shire of Leonora CEO, Shire of Menzies CEO. Shire of Rayensthorpe

Mr Bruce Wittber

3.2 Apologies

Mr Steven Deckert, CEO Shire of Laverton Mr Colin Bastow, A/CEO Shire of Wiluna

Ms Helen Westcott, Joint Executive Officer

3.3 Guests

Ms Jill Dwyer, Deputy CEO, Shire of Coolgardie

4. GUEST SPEAKERS/PRESENTATIONS

Nil

5. MINUTES OF MEETINGS

5.1 <u>Minutes of a Meeting of the Goldfields Voluntary Regional Organisation of Councils (GVROC) CEOs Group held Friday 24 March 2017 (Attachment)</u>

Minutes of the GVROC CEOs Group Meeting held Friday 24 March 2017 have been circulated to Member Councils.

RECOMMENDATION:

That the Minutes of the GVROC Council Meeting held Friday 24 March 2017 be confirmed as a true and correct record of proceedings.

RESOLUTION: Moved: Matthew Scott Seconded: Jim Epis

That the Minutes of the GVROC Council Meeting held Friday 24 March 2017 be confirmed as a true and correct record of proceedings.

CARRIED

5.2 <u>Business Arising from a Meetings of the Goldfields Voluntary Regional</u>
Organisation of Councils (GVROC) CEOs Group held Friday 24 March 2017

Nil

5.3 Matters for Noting

Nil



6. GVROC BUSINESS

6.1 <u>Establishment of a Working Party by GVROC to Address Law and Order Issues across the Goldfields Esperance Region</u>

Reporting Officer: Helen Westcott, Executive Officer

Disclosure of Interest: No interest to disclose

Date: 17 May 2017

Attachments: Correspondence from the Department of Aboriginal Affairs re the Wati

Association

Background:

At the GVROC Council Meeting held in Esperance on Friday 3 February 2017 the Shire of Laverton requested that the issue of law and order be considered by GVROC's Member Councils.

This request was agreed to. Following discussion GVROC Council resolved as shown below:

RESOLUTION: Moved: Mayor Bowler Seconded: Cr Weldon

- 1. That the GVROC Council congratulate the Shire of Laverton for raising the concerns around law and order. The GVROC as a body support the matters that have been raised and the City of Kalgoorlie-Boulder be asked to keep all Member Councils informed of the ongoing discussions between the City of Kalgoorlie-Boulder, relevant agencies and suppliers of alcohol.
- 2. That the City of Kalgoorlie-Boulder be requested to organise a working party of interested Member Councils to progress this matter.
- 3. That the GVROC Chair prepare a media statement on the outcomes of the discussion with a copy to be sent to all political parties.
- 4. That GVROC write to the Commissioner of Police seeking an increased police presence in communities across the Goldfields Esperance Region.

CARRIED

The matter was further considered by GVROC Council both informally at a meeting on the evening of Thursday 20 April 2017 and formally at the GVROC Council Meeting held the following day. At this time it was further resolved as shown below:

RESOLUTION: Moved: Cr Hill Seconded: Cr Stewart

That:

- 1. GVROC establish a Working Party to develop a strategy to address ways to improve law and order issues across the region;
- 2. That the GVROC CEOs Group be requested to develop Terms of Reference for consideration by the GVROC at the GVROC Council Meeting scheduled for Friday 30 June 2017; and
- 3. Support to the Working Party by provided by the GVROC Executive Officer.

CARRIED

Executive Officer Comment:

The task set the CEOs Group is to develop Terms of Reference (ToR) but as the Shire of Leonora's CEO has highlighted GVROC also needs to work with those affected by any recommendations and or policies that GVROC agrees to action. To quote in part from Jim Epis' email to all GVROC's CEOs:

Morning All,

I refer to Minutes of GVROC meeting held in Kalgoorlie 21st April, 2017, in particular Item 8.2 Establishment of a Working Party by GVROC to Address Law and Order Issues across the Goldfields Esperance Region.

Dot point 1 of the recommendation was "GVROC establish a Working Party to develop a strategy to address ways to improve law and order issues across the region".

If the law and order issues we are referring to involve aboriginal people, it is my opinion that aboriginal people should be involved in developing their own strategies to overcome the issues.

Without naming individuals at this stage, the aboriginal people within our region have the leaders that could easily develop strategies. The Goldfields Wati Law and Culture Association Inc is an organisation with its membership open to all aboriginal men who have been initiated according to Western Desert Law. I believe that each of our local governments in the region would have a Wati member somewhere.

Please see attached a letter from the Department of Aboriginal Affairs which provides additional information in regards the objects of the Wati Association.

Problem is, how do we involve the aboriginal women in developing strategies and providing direction?

If a group of aboriginal leaders within our region could be formed of course it would need resources but surely this issue could be taken up with the State Government.

A copy of the letter referred to in Jim Epis' email forms an attachment to the meeting agenda.

Involvement by community organisations across the region will be vital for the working group's success.

The question for the GVROC CEOs Working Group is how is this involvement and support from these organisations to be sought and agreed to.

A further question is whether the above can this be achieved as well as developing ToR in the timeframe allocated by GVROC Council (the draft ToR is to be completed for discussion at the GVROC Council Meeting scheduled for Friday 30 June 2017).

The Executive Officer believes that the two tasks should run as parallel exercises.

So from this meeting of the GVROC CEOs Group there should be two outcomes:

- 1. Consideration of who should be invited to join the working group once established; and
- 2. Development of Terms of Reference for submission to the GVROC Council Meeting at the GVROC Council Meeting scheduled for Friday 30 June 2017.

Consultation: Nil

Voting Requirement: Simple majority

The matter is presented for discussion and decision.

Meeting Comment:

The question was raised as to whether the working party was to cover the broad law and order issue or specific segments. It was generally agreed that whilst indigenous issues were a part of the consideration it was felt that the intent of the working party was to cover the more broad law and order issues.

The question was also raised as to who, if a working party was formed, would be invited the join the group?

The City of Kalgoorlie-Boulder indicated that it was interested in being involved however there were a significant number of law and order issues that the City was currently involved in and as such was not in a position to be directly involved in organising and managing a working party.

The CEOs Group were of the opinion that the work involved with establishing and operating a separate working party was unnecessary and duplication of effort and that both the GVROC Council and CEOs Group could include on each agenda, as a standing agenda item, law and order issues.

John Walker reported to the meeting that on the 17 May the Hon Alan Tudge, Federal Minister for Human Services visited the City together with the Shire of Laverton to discuss issues generally around the "cashless debit card". The Shire of Leonora also attended the meeting at Laverton.

James Trail A/CEO Shire of Coolgardie advised he had spoken to the police in Kambalda on law and order issues generally.

John Walker also commented on the apparent lack of coordination of Government services in the region. Initially the heads of agencies didn't see that local government had a need to be involved in the coordination group. The City however took the view that it is "our City" and pushed hard to achieve permanent representation for local government. There is also the opportunity for GVROC members to attend meetings as the agency group meets around the various areas within GVROC. John urged the Councils to take up the opportunity if the circumstances allowed.

Jim Epis indicated that the Shire of Leonora has interagency meetings every two months

Matthew Scott advised that the Shire of Esperance had also initiated a meeting with local agencies.

John Walker also reported that the City had held its first meeting on the liquor accord. There was unanimous agreement to form a liquor accord which will be driven by the City.

During discussion it was suggested that Superintendent Darryl Gaunt be invited to attend the next GVROC Meeting.

It was also suggested that GVROC consider inviting the State Government Reform Group to the GVROC August Meeting.

RESOLUTION: Moved: John Walker Seconded: Jim Epis

That given all GVROC Members wish to be represented on any working party established in relation to law and order issues, the CEO Group recommend to the GVROC Council that:

- the regular GVROC Council and CEOs Group Meetings are the appropriate forum where the issue of law and order should be discussed and that each meeting agenda have a standing agenda item on the matter of law and order; and
- 2. an action within the GVROC Strategic Plan includes a strategy relating to law and order issues.



- Page 8 -

6.2 Goldfields Biosecurity Workshop

Reporting Officer: Helen Westcott, Executive Officer

Disclosure of Interest: Nil

Date: 17 May 2017

Attachments: Nil

Background:

At the GVROC Council Meeting in Kalgoorlie on Friday 22 April 2016, the Shire of Wiluna requested that the issue of resourcing for the Southern Rangelands Natural Resource Management (SNRM) unit of the statewide agency Rangelands Natural Resource Management WA be considered by GVROC. It was resolved that a meeting with representatives from Rangelands NRM WA be arranged. A meeting with Dr Gaye McKenzie, CEO Rangelands NRM WA, and Mr Kieran Massie, Program Manager Rangelands NRM WA, was arranged during the meeting held in Perth on Wednesday 3 August 2016.

Following this meeting GVROC Council resolved as shown below:

RESOLUTION: Moved: Cr Hill Seconded: Cr Dwyer

That GVROC:

- 1. Write to the Department of Mines and Petroleum requesting involvement in the review of the 1998 Memorandum of Understanding (MoU) established between the Departments of Mines and Petroleum and Planning;
- 2. Arrange annual updates from Squires Patton Boggs on Native Title issues affecting GVROC's Member Councils; and
- 3. Seek to hold discussions with other groups from across the Goldfields Esperance region involved in landcare management.

CARRIED

The Executive Officer sought the assistance of WALGA in arranging a workshop. A number of agencies/groups were invited to participate in the workshop, with the following representatives were able to attend the workshop held in Kalgoorlie on Friday 21 April 2017:

- Goldfields Rangelands Biosecurity Association Ross Wood, the Goldfields Rangelands Biosecurity Association's Executive Officer;
- Rangelands NRM Gaye McKenzie, CEO Rangelands NRM and Kieran Massie, Program Manager Rangelands NRM;
- South Coast NRM representatives from the South Coast NRM were unable to attend the workshop but Gaye McKenzie from Rangelands NRM represented their key projects;
- Kalgoorlie-Boulder Urban Landcare Centre the Kalgoorlie-Boulder Urban Landcare Centre's CEO, Kim Eckert;
- Department of Food and Agriculture WA Glenice Batchelor, Biosecurity Officer, DAFWA;
- Goldfields Land and Sea Council Barry Hooper, Ranger Coordinator, and Trevor Donaldson Jnr, Ranger Superintendent.

The workshop was facilitated by Mark Batty, WALGA's Executive Manager Environment and Waste.

Executive Officer Comment:

Whilst not being able to attend the workshop, the Executive Officer understands that the workshop was well received by participants.

The Executive Officer sought feedback from Mark Batty as to how he felt the workshop was received. In summary he provided the following comments:

One key issue that the workshop sought to address was improving the level on knowledge about what is actually happening and by whom in the NRM/biosecurity realm across the GVROC region as whole. Having a standing agenda item on NRM/biosecurity matters would assist in ensuring regular information updates are available for Member Councils.

- Page 9

- In addition to the above, Mark Batty suggested that it would be beneficial for GVROC to consider requesting perhaps a twice yearly update on current and future projects from the following:
 - ✓ Rangelands NRM;
 - ✓ South Coast NRM;
 - ✓ Goldfields Land and Sea Council; and
 - ✓ Goldfields Nullarbor Rangelands Biosecurity Association.

These meetings could be held around the meetings scheduled for Esperance and Perth.

- Another option to the one just detailed above to provide for greater profiling of and engagement of GVROC in the on-ground activity being undertaken in the region is to hold an annual presentation day similar to the workshop, either as stand-alone event or as part of a GVROC Council Meeting (Mark Batty noted that it would be interesting to get a feel for how and if the GVROC want more input into the programs/projects of the four main organisations this was an issue that did get discussed in any depth at the workshop).
- Mark Batty believed that it would be worthwhile for more formal arrangements to be in place between the GVROC and each of the four groups listed above, not just related to leveraging funding and seeing where current individual Member Councils funding is going to but also to provide for greater input in partnering/undertaking of more projects of value to the GVROC as region. He thought this might be an issue for discussion within the GVROC CEOs Group before it was considered at Council level.

The above dot points cover matters around NRM/biosecurity that can be addressed in the short-term.

Mark Batty also commented that into the future the GVROC might look to establish its own NRM region. Whilst acknowledging this would take considerable time and commitment by GVROC, precedence for this has been set with the recent Peel Harvey Catchment Council splitting from South West Catchment Council to become its own NRM region. This model (eg a "Goldfields NRM" region) could then contract works through these, and other, project deliverers, much like the other NRMs. In Mark's view there are some good arguments for the case to be put to the State and (predominately) the Commonwealth (as the main funding entity) for this to take place.

Mark Batty has also indicated that he is happy to meet with the GVROC CEOs Group to further any or all of the above issues.

Member Councils need to determine whether GVROC is serious in pursuing greater involvement in NRM/biosecurity issues.

Consultation: Ni

Voting Requirement: Simple majority

The matter is presented for discussion and decision.

9.30am Rhonda Evans entered the meeting

RESOLUTION: Moved: Jim Epis Seconded: Matthew Scott

- 1. That the GVROC CEOs Group recommends to the GVROC Council that an invitation be extended to the Minister for Agriculture or her representative to attend a GVROC Council Meeting to discuss the State Government's position around biosecurity in the Goldfields region so that GVROC is aware of the details before it determines a position.
- 2. That the issue of biodiversity and natural resource management be included in the GVROC Strategic Plan.

CARRIED

Footnote:

It was suggested that an invitation may be appropriate for the August 2017 Meeting in Perth.

- 9.31am meeting adjourned for morning tea
- 9.45am meeting resumed after morning tea

- Page 10

6.3 Review of the Goldfields Records Storage Facility

Reporting Officer: Helen Westcott, Executive Officer

Disclosure of Interest: Nil

Date: 17 May 2017

Attachments: Goldfields Records Storage Facility FAA

Goldfields Records Storage Facility Management Agreement

Background:

As Member Councils are aware, GVROC has established a committee to review the operations of the Goldfields Records Storage Facility (GRS). Currently the review committee's membership is as shown below:

- Matthew Scott, CEO Shire of Esperance (Chair)
- John Walker, CEO City of Kalgoorlie-Boulder
- Tanya Browning, D/CEO Shire of Leonora
- Ian Fitzgerald, CEO Shire of Ravensthorpe

The review committee has met on two occasions. At its first meeting held Friday 6 January 2017 Terms of Reference (ToR) were developed. These were considered and adopted by GVROC Council when it met in Esperance on Friday 3 February 2017. At this time GVROC Council resolved as follows:

RESOLUTION: Moved: Cr Rathbone Seconded: Cr Harris

That GVROC adopt the following Terms of Reference for the review of the Goldfields Records Storage Facility:

- 1. Determine the expectations of the GVROC Member Councils on the role and purpose of the Goldfields Records Storage Facility;
- 2. Review the current storage usage by GVROC Member Councils to establish "barriers" to usage and determine appropriate strategies and processes to encourage greater use by GVROC Members Councils;
- 3. Review the requirements and/or need by GVROC Member Councils for professional records management assistance provided through the Goldfields Records Storage Manager;
- 4. Review current marketing strategies to encourage use by government and commercial clients and potential "barriers" to greater use by such clients;
- 5. Examine current budget and accounting practices/processes (including fees charged) to determine what changes could be implemented to improve the financial efficiency;
- Review the current management agreement between the GVROC Member Councils and the City of Kalgoorlie-Boulder and provide recommendations on potential changes to the management agreement and structure including the possibility of establishing a regional subsidiary.

CARRIED

The review committee met again on Friday 17 March 2017 to work through each of the ToR. Following discussion around the ToR the review committee resolved as follows:

RESOLUTION: Moved: Ian Fitzgerald Seconded: John Walker

That:

- 1. The Goldfields Records Storage Manager, Yvette Hargreaves, upon her return to work and subject to her ability to travel, be requested to visit each GVROC Member Council to review their current record management practices and prepare a report on the current standard of the Council's records management systems and processes; and
- 2. The information gathered from these reviews be used to develop a minimum records management benchmark for use by GVROC's Member Councils.

- Page 11 -

Executive Officer Comment:

As Member Councils are aware, the GRS' manager is currently on leave due to sustaining a work related injury and is not anticipated to return to work until mid-July of this year. This puts in jeopardy the successful completion of the current review of the GRS.

Whilst the City of Kalgoorlie-Boulder provided a brief report to the GVROC Council Meeting held Friday 28 April 2017 there has been no further information volunteered by the City as to the GRS' performance.

Additionally, the Shire of Wiluna advised as follows on Friday 1 May 2017 of its intention to withdraw from the GRS:

Hi All

Please be advised that the Shire of Wiluna's Council had resolved the following at its Ordinary Council Meeting held on the 26 April 2017:

That Council:

Authorise the CEO to withdraw the Shire from being a member of the GVROC Regional Record Storage Facility.

CARRIED 5/0

For the Shire to remain a member of the GVROC Regional Record Storage Facility there will need to be extra record management services on offered, as the Shire can establish and operate its own records storage facility at a considerable lessor cost than the GVROC Storage Facility. I currently plan to make a decision on this matter sometime within the next fortnight.

Regards

Colin Bastow Acting CEO

Prior to receiving the above information from the Shire of Wiluna, Matthew Scott as Chair of the Records Review Committee requested that a meeting be held following the GVROC CEOs Group meeting on Friday 26 May 2016, the Executive Officer believes that the matter should be considered by the GVROC CEOs Group as a whole.

To assist with discussion, copies of the following documents form attachments to the meeting agenda:

- Goldfields Records Storage Facility FAA; and
- Goldfields Records Storage Facility Management Agreement.

These documents are provided to assist with discussion.

A further issue that needs consideration is clause 6c) of the Goldfields Records Storage Facility Management Agreement which provides for an annual budget to be agreed between the parties by 30 April each year. Clause 8f) of the agreement requires the "Manager" being the City of Kalgoorlie-Boulder to prepare the budget for consideration. To the Executive Officer's knowledge this has not been done.

Consultation: Nil

Voting Requirement: Simple majority

The matter is presented for discussion and decision.

Meeting Comment:

The meeting noted that the Shire of Wiluna has indicated that it will be withdrawing from membership of the Goldfields Records Storage Facility.

John Walker CEO, City of Kalgoorlie-Boulder advised that when Yvette Hargreaves, Manager Goldfields Records Storage facility returns to work she will be is on light duties and this could be long term. Consequently she will not be in a position to undertake the duties of visiting GVROC Member Council to review their current record management practices and prepare a report on the current standard of the Council's records management systems and processes.

The question was raised that if the Manager is on workers compensation was it possible to engage someone to undertake the work being requested and determine a benchmark.

It was also enquired whether there was anyone in the GVROC Membership that could be seconded to the role.

Concern was expressed that GVROC Member Councils may not be meeting the requirements of the State Records Act.

RESOLUTION: Moved: Ian Fitzgerald Seconded: Doug Stead

- 1. That GVROC President write to Shire of Wiluna expressing disappointment at the decision to withdraw from the Goldfields Records Storage Facility and advising that the Shire of Wiluna must comply with the requirements of clause 15 of the Archives and Record Management Agreement signed on the 1 February 2013.
- 2. That the Executive Officer seek two quotes from records professionals to undertake a records review including visiting GVROC Member Council to review their current record management practices and prepare a report on the current standard of the Council's records management systems and processes.
- 3. That the Goldfields Records Storage Facility be disbanded and its functions be undertaken by the GVROC CEOs Group.
- 4. That the Executive Officer arrange a meeting of the GVROC CEOs Group by mid June 2017 to enable the Goldfields Records Storage Facility budget to be adopted.



- Page 13

6.4 <u>Implementation of the GVROC Strategic Plan</u>

Reporting Officer: Helen Westcott, Executive Officer

Disclosure of Interest: Nil

Date: 17 May 2017

Attachments: GVROC Strategic Plan

Background:

GVROC formally adopted its Strategic Plan at the GVROC Council Meeting held in Esperance on Friday 3 February 2017. At this time GVROC Council resolved as follows:

RESOLUTION: Moved: Mr Stead Seconded: Cr Harris

That GVROC:

- 1. Adopt the Strategic Plan prepared by Puzzle Consulting; and
- 2. Provide copies of the Strategic Plan to the Premier, the Leader of the Opposition, Leader of the National Party, all current members of parliament at both State and Federal level, the Goldfields Esperance Development Commission and RDA Goldfields Esperance; and
- 3. Request the GVROC CEOs Group develop an implementation plan to ensure the objectives and goals that underpin the Group's strategic vision are realised, with the implementation plan to be completed before the end of the 2016/2017 financial year.

CARRIED

Executive Officer Comment:

In developing an implementation plan, GVROC has also requested that the CEOs Group consider the establishment of a regional information network. This request resulted from the discussion lead by the Shire of Dundas regarding the establishment of an online newspaper. The discussion at the GVROC Council meeting held Friday 3 February 2017 resulted in GVROC Council meeting resolving as follows:

RESOLUTION: Moved: Cr Best Seconded: Cr Rathbone

That the matter of the establishment of a Goldfield's Regional Information Network be referred to GVROC CEOs Group for consideration as part of the development of an implementation plan for the GVROC the Strategic Plan.

CARRIED

At the February meeting of the GVROC Council the Shire of Dundas also raised the matter of whether a facility similar to Camp Kulin could be established in the Goldfields Esperance Region. Following discussion of the proposal the meeting resolved as shown below:

RESOLUTION: Moved: Cr Best Seconded: Cr Williams

- 1. That the GVROC Council extend an invitation to a representative of Camp Kulin to attend a GVROC Council Meeting to present on Camp Kulin.
- 2. That the Executive Officer investigate options for the development of a facility similar to Camp Kulin in the Goldfields Esperance Region.

CARRIED

This is also an issue which should be included in the meeting's discussion on developing an implementation plan.

Similarly, the Executive Officer believes that the GVROC CEOs Group should consider future involvement with outside organisations as part of its preparing an implementation plan for GVROC Council's consideration. This could include working with the various NRM/biosecurity groups who participated in the WALGA facilitated workshop on Friday 21 April 2017.

The matter of the GVROC establishing a law and order work group also needs to be included in any discussion on preparing an implementation plan.

Given the discussions around the Goldfields Records Facility (GRS) the Executive Officer also believes that the future of the GRS should be included in the development of an implementation plan.

- Page 14 -

Consultation: Nil

Voting Requirement: Simple majority

The matter is presented for discussion and decision.

CONSENSUS RESOLUTION:

The GVROC CEOs Group recommends to the GVROC Council Meeting that following strategic actions be adopted for the 2017/2018 year:

Objective 1

- Provide a strong clear voice for GVROC Member Councils through the development of a list of lobby/advocacy issues it is suggested that the GVROC Council develop a list of issues that it wishes to focus its lobbying/advocacy efforts on over the next 12 months. It is proposed to include in the lobbying a full review of the legislative environment in which local government operates particularly including the Local Government Act;
- Invite representatives of Camp Kulin to a GVROC Meeting (possibly August 2017 Meeting in Perth);
- Include in each GVROC Agenda and CEOs Group Agenda a standalone item on law and order issues;
- Maintain a watching brief on biodiversity and natural resource management issues within the GVROC area;

Objective 2

Advocate for investment in regional infrastructure by seeking details of regional funding opportunities (both Commonwealth and State) and in particular the State Government regional investment plan;

Objective 3

 Enhance the role of local government and the GVROC in the region by continuing the development of the CEOs Group including the way it operates and assists in providing governance advice to the GVROC Council;

Objective 4

- Identify and develop innovative technologies through the development of a regional digital strategy;
- Maintain a watching brief on emerging technologies (as an example the City of Kalgoorlie-Boulder outlined the collaborative approach being undertaken in relation to shifting IT Vision Synergy platform to cloud);

Objective 5

- Assist in the development of shared service opportunities with the main emphasis on the completion of the review of the Goldfields Records Storage facility;
- Review the impact of current proposed legislation relating to performance and financial audits of GVROC Member Councils to determine whether there is capacity to share services to ensure compliance.

- Page 15 -

6.5 Restrictions on Land Subdivisions

Reporting Officer: Helen Westcott, Executive Officer

Disclosure of Interest: Nil

Date: 17 May 2017

Attachments: Nil

Background:

The Shire of Leonora recently emailed all Member Councils on recent restrictions placed upon the Shire by the Department of Mines and Petroleum (DMP) on a proposed residential development.

As GVROC CEO, James Trail has requested that this matter be listed for discussion believing the issue to a regional one.

Executive Officer Comment:

James Trail has suggested that a possible outcome from the meeting's discussion on this matter be that the GVROC write to the relevant minister(s) and agency head(s) requesting a meeting to discuss the impact these restrictions are having on communities across the region.

As Member Councils will be aware, the Shire of Coolgardie and Menzies have experienced similar problems to those currently affecting the Shire of Leonora over a long period of time.

The Shire of Ravensthorpe has also provided evidence of where it is being similarly affected. Within the Shire there is a parcel of land that someone wants to gift the Shire for future residential/small acreage development. The DMP is, however, against the proposal because of perceived mineralisation over the land in question. The Shire has, however, been told that this information is not correct but the DMP is unwilling to reverse its current position.

Consultation: Shire of Leonora

Voting Requirement: Simple majority

The matter is presented for discussion and decision.

Meeting Comment:

Jim Epis, CEO Shire of Leonora advised that a contingent of senior managers from the Department of Mines and Petroleum were visiting Leonora on Tuesday 30 May. It is possible that some advice of interest to other GVROC Member Councils may come out of the visit.

RESOLUTION: Moved: Jim Epis Seconded: Rhonda Evans

- 1. That the issue of restrictions on land subdivisions be added as a lobby issue under Strategic Plan Objective 1.
- That Jim Epis, CEO Shire of Leonora provide an update to the GVROC Meeting on 30 June 2017 in relation to the visit to Leonora by representatives of the Department of Mines and Petroleum.

7. LATE ITEMS as notified, introduced by decision of the Meeting

7.1 <u>Information Sharing</u>

John Walker raised the matter of whether the CEOs Group sees any benefit in including on the agenda as standing agenda item information sharing on issues of interest that may be being undertaken by CEOs.

It was generally agreed that this idea had merit and will be included in future agendas.

7.2 WANDDRA Funding

lan Fitzgerald provided an update on WANDDRA funding arrangements. He advised that considerable progress had been made but there were still a few issues to be finalised.

7.3 <u>Esperance Tanker Jetty</u>

Matthew Scott provided an update on the Esperance Tanker Jetty.

8. FUTURE MEETINGS/FUNCTIONS

- Friday 30 June 2017 an in-person meeting of the GVROC Council at which the WALGA State Council Agenda for the State Council meeting to be held Wednesday 5 July 2017 will also be considered (in Kalgoorlie unless otherwise determined);
- Friday 14 July 2017 an in-person meeting of the GVROC CEOs Group (in Kalgoorlie unless otherwise determined);
- Wednesday 2 August 2017 an in-person meeting of the GVROC Council in Perth during Local Government Week (venue to be determined);
- Friday 25 August 2017 a teleconference to consider the WALGA State Council agenda for the State Council meeting to be held on Thursday and Friday 7 and 8 September 2017;
- Friday 15 September 2017 an in-person meeting of the GVROC CEOs Group (in Kalgoorlie unless otherwise determined);
- Friday 13 October 2017 2016 an in-person meeting of the GVROC Council (in Kalgoorlie unless otherwise determined);
- Friday 1 December 2017 an in-person meeting of the GVROC Council to consider the WALGA State Council agenda for the State Council meeting to be held Wednesday 6 December 2017 (in Kalgoorlie unless otherwise determined);
- Friday 8 December 2017 an in-person meeting of the GVROC CEOs Group (in Kalgoorlie unless otherwise determined); and
- Friday 2 February 2018 an in-person meeting of the GVROC Council in Esperance.

9. **CLOSURE OF MEETING**

There being no further business the Chair declared the meeting closed at 11.17am

- 13 ELECTED MEMBERS MOTION OF WHICH PREVIOUS NOTICE HAVE BEEN GIVEN
- 14 NEW BUSINESS OF AN URGENT NATURE INTRODUCED BY DECISION OF THE MEETING
- 15 ITEMS FOR CONSIDERATION BEHIND CLOSED DOORS
- 16 NEXT MEETING
- 17 CLOSURE OF MEETING